

# PEFA HANDBOOK

Volume I

The PEFA Assessment Process

Planning, Managing and Using PEFA



# **PEFA Handbook**

# Volume I: The PEFA Assessment Process – Planning, Managing and Using PEFA

Second edition

November 20, 2018

PEFA Secretariat
Washington DC, USA



















# **CONTENTS**

PEFA ASSESSMENT HANDBOOK 4
PREFACE 5
PHASE ONE: PLANNING THE PEFA ASSESSMENT 8
STEP 1: DIALOGUE ON THE NEED FOR A PEFA ASSESSMENT 8
1.1. Initiate dialogue on the need for a PEFA assessment 10
1.2. Establish an oversight team10
1.3. Identify resource requirements and funding sources 11
1.4. Appoint an assessment manager 12
1.5. Appoint a government liaison officer 13
STEP 2: DEVELOP THE CONCEPT NOTE OR TERMS OF REFERENCE 13
2.1. Prepare a draft concept note or terms of reference 14
2.2. Peer review 15
2.3. Finalize concept note/ToR 15
2.4. Preparation for the PEFA Check 16
STEP 3: PREPARE FOR THE ASSESSMENT 16
3.1 Mobilize the assessment team 17
3.2 Identify data requirements and sources 18
3.3. Prepare schedule/agenda for the field work 19
3.4. Specify the communication and reporting requirements 19
PHASE TWO: FIELD WORK 20
STEP 4: ASSESSMENT LAUNCH 20
4.1 High level briefing to senior officials 21
4.2 Assessment launch and workshop 21
STEP 5: DATA COLLECTION AND ANALYSIS 22
5.1 In-country data collection 22
5.2 Data analysis and initial scoring of indicators 22
5.3 Field work exit presentation: initial findings and data gaps 23
PHASE THREE: THE PEFA REPORT 24
STEP 6: DRAFT PEFA REPORT 24
6.1 Prepare initial draft PEFA report 24
STEP 7: PEER REVIEW AND REFINEMENT OF THE DRAFT REPORT 25
7.1 Submit draft report for peer review 25
7.2 Response to peer review and comments matrix 26
7.3 Revised draft submitted to peer reviewers for follow-up review 26
STEP 8: FINAL PEFA REPORT AND PUBLICATION 26
8.1 Presentation of final draft PEFA report to Government 26

0	2	Submission	of final dra	ft ranart ta	DEEA	Cocrotariat	(PEFA Check)	26
ο.	2	Submission	oi iiilal ura	i report to	PEFAS	secretariat	(PEFA CHECK)	20

- 8.3 Government approval of final PEFA report 26
- 8.4 Publication of the final PEFA report 26

### PHASE FOUR: PFM REFORM ACTION 28

### STEP 9: REFORM DIALOGUE 28

- 9.1 Key issues for the reform dialogue 29
- 9.2 Managing the dialogue 29
- 9.3 Reform design, planning and implementation 30
- 9.4 Review and approval of reform plans or initiatives 31

### STEP 10: MONITORING AND FOLLOW-UP 31

- 10.1 Monitor PFM reform progress over time using PEFA 31
- 10.2 Review and refine actions 32

## **ANNEXES 33**

- Annex 1.1. Summary table: 10 steps for planning, implementing and using PEFA 34
- Annex 1.2. PEFA Check guidelines 42
- Annex 1.3. Guidance on the preparation of a PEFA Assessment Concept Note or

Terms of Reference 45

Annex 1.4. Initial data request letter and data template 55

# LIST OF ABBREVIATIONS AND ACRONYMS

AM assessment manager
AT assessment team
CG central government

**CN** concept note

**DeMPA** debt management performance assessment

FTE Fiscal Transparency Evaluation

**LO** liaison officer

**MAPS** methodology for assessing procurement systems

**M&E** monitoring and evaluation

**OT** oversight team

**PEFA** public expenditure and financial accountability public investment management assessment

**PFM** public financial management

**QA** quality assurance

**SAI PMF** supreme audit institution performance management framework

**SNG** subnational government

**TADAT** tax administration diagnostic assessment tool

**TL** team leader

ToR terms of reference technical team

# PEFA ASSESSMENT HANDBOOK



# **PREFACE**

The Public Expenditure and Financial Accountability (PEFA) program provides a framework for assessing and reporting on the strengths and weaknesses of public financial management (PFM). A PEFA assessment incorporates a PFM performance report for the government at a given point in time but the methodology can be used in successive assessments, giving a summary of changes over time. The PEFA report includes an overview of the PFM system and evidence-based measurement of performance against 31 indicators. The report also includes an analysis of the findings with respect to the overall system performance and for the desirable budgetary and fiscal outcomes – aggregate fiscal discipline, strategic allocation of resources and efficient delivery of public services.

The PEFA methodology draws on PFM international standards and good practices as identified by experienced practitioners and academics and provides a foundation for reform planning, dialogue on setting strategy and priorities, and progress monitoring. It is built around the principles of a 'strengthened approach' to PFM which centers on a country-led PFM reform program, reflecting country priorities implemented through government structures.

The PEFA program also provides support, monitoring, and analysis of PEFA assessments. A key task of the Secretariat is to also ensure the quality of PEFA reports which is done by in-depth reviews of draft reports and anchoring of the PEFA Check requirements. Please visit pefa.org for more information about the program and the PEFA Check requirements.

The purpose of the PEFA handbook is to provide users, including government officials, assessors, development partners and other interested stakeholders, with comprehensive guidance on planning, implementing, reporting and using PEFA 2016 (pefa.org).

The handbook is presented in four separate volumes:

- Volume I: The PEFA assessment process:
   planning, managing and using PEFA, provides
   guidance to PEFA users and other stakeholders
   on the key phases and steps in the PEFA
   assessment process.
- Volume II: PEFA assessment fieldguide, is a detailed technical guidance on scoring the 31 performance indicators and 94 dimensions of the PEFA framework, including data requirements and sources, calculation and definitions. The *fieldguide* also includes a glossary of terms.
- Volume III: Preparing the PEFA report, contains advice on writing the report and a template and instructions for each section and annex of a standard PEFA report.
- Volume IV (under preparation): Using PEFA to support PFM reform provides guidance on how to utilize PEFA assessments to support PFM reform initiatives

The handbook is a dynamic document and will be updated in response to common issues, good practices, suggestions and frequently-asked questions from PEFA users. Periodic updates to the handbook will be announced on the PEFA website (pefa.org).

# VOLUME I: THE PEFA ASSESSMENT PROCESS: PLANNING, MANAGING AND USING PEFA

# **ABOUT VOLUME I**

Experience gained from around 600 PEFA assessments has demonstrated that a well-planned and systematic process is essential for efficient and timely completion of a comprehensive, evidence-based PEFA.

This volume explains the phases and steps in a standard PEFA assessment process. It highlights key activities, responsibilities and timelines in planning and managing a PEFA assessment and in using the results of that assessment. It provides a chronological PEFA checklist, with detailed guidance on each phase and step in the assessment process, from initial discussions to preparation of the final report and beyond. It also includes links to templates and instructions to support the key activities.

It is aimed at all PEFA users. It is structured around the four phases and ten key steps of the PEFA assessment process. The following diagram, *PEFA in 10 steps*, provides a visual overview of the entire PEFA process. It includes an indicative timeframe for the four phases of planning, field work, reporting and PFM reform action.

The four phases are presented as modules within volume I and each step is a separate chapter within the relevant module. Volume I sets out specific guidance, suggested timelines and proposed allocation of responsibilities for each module.

The diagram emphasizes the links between each part of the integrated process. Each phase and step of the process is interdependent. It is important that the assessment is well planned from the beginning, in terms of stakeholder consultation, government commitment, and preparation. The field work may

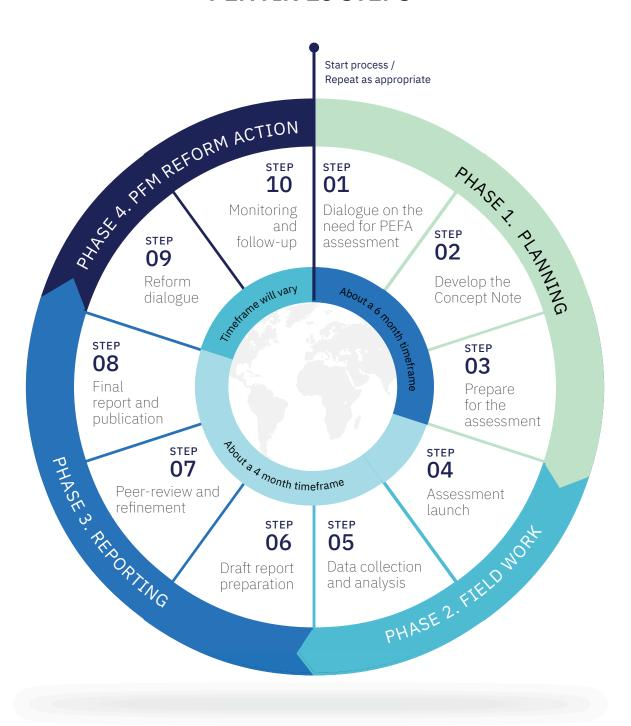
require the assessment team to undertake training and/or capacity development on the objectives and methodology of PEFA. It will also require the active engagement of country officials to participate in the process and provide relevant and high-quality data.

The drafting, reviewing and publication of the PEFA report establishes the basis for a dialogue among stakeholders to examine the reasons for strong or weak performance, including the possible application of other PFM diagnostic tools such as the tax administration diagnostic assessment tool (TADAT), the public investment management assessment (PIMA), the debt management performance assessment (DeMPA), the methodology for assessing procurement systems (MAPS), the supreme audit institution performance management framework (SAI PMF), etc<sup>1</sup>. The process highlights PFM reforms and prioritizes actions to address weaknesses that are identified. Other PFM diagnostic tools may be useful to gain further insight into performance in specific areas during the dialogue steps at the beginning and end of the PEFA assessment process.

A handy summary table, 10 steps for planning, implementing and using PEFA, that highlights the key tasks, the main issues, responsibility and indicative timeframe is included at Annex 1.1. The summary table also provides advice on where to locate PEFA Secretariat guidance for each step or task.

<sup>1</sup> A comprehensive overview of PFM diagnostic tools currently in use is available in the 2018 PEFA Secretariat study "Stocktake of PFM Diagnostic Tools 2016" at pefa.org under Research and Impact

# **PEFA IN 10 STEPS**



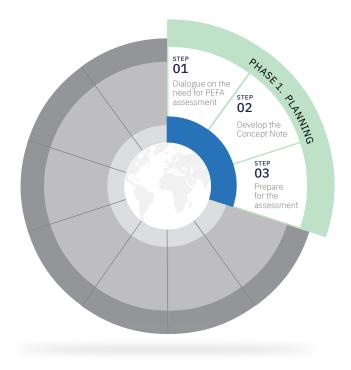
# PHASE ONE: PLANNING THE PEFA **ASSESSMENT**

Phase one describes the key steps for planning and preparing the PEFA assessment. Careful planning and preparation are critical to the success of the PEFA assessment. Phase one establishes the basis for the government's engagement in, and ownership of, the assessment process. It also defines the objectives, scope, coverage and resources required for the PEFA assessment. Phase one can take up to six months, but may be longer or shorter, depending on the extent of agreement between stakeholders and readiness to undertake the assessment.

# **STEP 1: DIALOGUE ON** THE NEED FOR A PEFA **ASSESSMENT**

Step 1 examines the need for a PEFA assessment, usually through dialogue between senior government officials and other stakeholders, including development partners. The dialogue may be initiated as part of development support strategic discussions between the government and development partners, or as part of preparation for budget support operations. Governments themselves often initiate a dialogue on successive PEFA assessments to follow a previous report. The main considerations in deciding whether a PEFA assessment would be useful include:

- What PFM and policy objectives are the government seeking to address and what are their needs in addressing them?
- Have there been any other recent diagnostic assessments of PFM or related matters that might help to identify and analyze PFM reform needs or actions?
- How can PEFA help stakeholders to understand and address PFM reform needs?
- Does PEFA provide a timely and cost-effective contribution to PFM reforms?



- How long ago was the previous PEFA assessment?
- Are there other actions that may be needed and how are they related to PEFA?

Following agreement in principle to conduct a PEFA assessment by government, development partners and other parties supporting the assessment, a process is needed for gaining formal approval and for designing and undertaking a PEFA assessment.

# Box 1: Key principles for a successful PEFA assessment

Once a decision has been made to undertake a PEFA assessment there are a number of key principles that need to be adhered to in order to ensure a high quality, transparent assessment that will provide a credible basis to inform the preparation or revision of a PFM reform strategy:

- 1. Government having ownership of the process
- 2. Commitment of all major stakeholders
- 3. Adequate planning and management of the assessment that includes:
  - stakeholder agreement to a concept note (CN) which identifies the objectives, scope, justification, management, resources (time, staff, funding) and quality assurance arrangements
  - timely and transparent selection and appointment of qualified and experienced government staff
  - if external assessors need to be hired, timely and transparent procurement of qualified and experienced assessors
  - adequate training in the use of the PEFA Framework prior to the assessment for people involved
  - compliance with the PEFA Check² process of quality endorsement' (see PEFA Check guidelines at Annex 1.2)
- 4. in the case of a successive assessment, to adequately identify and explain performance changes since the previous assessment
- 5. Government agreement to publish the PEFA assessment report.
- 6. Policy dialogue on the PEFA assessment and related information should serve as a platform for development partners' coordination and cooperation including a clear division of roles and responsibilities where they are involved in the country's PFM performance improvement
- 7. A briefing or presentation to stakeholders on the completion of the assessment and PEFA report, and
- 8. Continuation of the dialogue following the PEFA assessment to identify the needs and priorities to improve PFM performance

<sup>2</sup> The PEFA Check is a mechanism for confirming that the processes used in planning and implementing a PEFA assessment and preparing a PEFA report comply with good practices and the PEFA 2016 methodology. The requirements for complying with the PEFA Check should be consider early in the PEFA assessment process, i.e when preparing the concept note (see step 2) and after preparing the draft report (see step 7). It requires a peer-review process that is monitored by the PEFA Secretariat. The PEFA Check endorsement is provided by the PEFA Secretariat.

# 1.1. Initiate dialogue on the need for a **PEFA** assessment

Dialogue on the need for a PEFA assessment is normally considered the starting point of the PEFA assessment process. Such a dialogue often evolves from a discussion of the need to improve PFM systems, which may be part of a broader PFM or public administration reform program or strategic partnership arrangements with development partners. The dialogue may also be the result of an internal discussion within government or between government and development partners and/or civil society organizations/representatives. The members of the dialogue team may be considering a PEFA assessment for the first time to set a baseline or they may be considering the need for a current assessment to follow one or more assessments completed in previous years.

Given the extensive time and resources required for a PEFA assessment and the need to gain wide acceptance among stakeholders, the decision to undertake a PEFA assessment is best made at a senior operational level within the government such as the prime minister's office or the office of the minister of finance.

Standard procedures and governance arrangements of stakeholders financing or managing PEFA assessments may differ from the approach proposed in this guidance but it is important to ensure that the main elements of the process described below are covered. If they are not, it may be prudent to incorporate the missing elements.

# 1.2. Establish an oversight team

Following the decision to undertake an assessment, an oversight team should be established. The oversight team is a reference group, with members drawn from the leading government entity in the assessment, typically the ministry of finance, and from other government and non-government stakeholders, including the supreme audit institution, and key development partners. The oversight team effectively plays the central governance role in the assessment process. It directs the assessment, monitors progress and addresses any issues of policy, communication with other stakeholders and access to data, information or institutions that may arise throughout the assessment process.

The Oversight Team may be an existing interdepartmental body such as a PFM Reform Steering Committee, which has a continuing role to improve PFM, and whose existence is not limited to the PEFA assessment, or any single PFM project.

## **OVERSIGHT TEAM MEMBERSHIP AND** RESPONSIBILITIES

The oversight team is usually chaired by the lead stakeholder. It is recommended that this be a senior government representative, for example, ministry of finance, but may also be another body such as the supreme audit institution.

The initial task of the oversight team is to approve the concept note or ToR which will set out the agreed objectives/purpose, scope, justification, management arrangements and roles of various stakeholders as well as the financing of the assessment. It is recommended that the oversight team also facilitate the process of PFM reform dialogue and planning following the completion of the assessment.

### ASSESSMENT MODELS

In general, assessments are usually undertaken through one of three assessment models:

a self-assessment undertaken by the government, with arrangements for independent validation. This involves the government initiating the assessment and appointing the oversight team, assessment manager and team leader. Members of the assessment team may include seconded government officials, and/or local and international experts recruited by the government.

- a joint assessment, i.e., government working with other stakeholders such as development partners, domestically-based academic or civil society organizations/representatives. A joint assessment is generally managed and led by the government but is often funded by development partners. The government will establish the oversight team, which will include representatives from the development partner. The development partner may help with design of the CN and arrange recruitment of assessment team members. In joint assessments the oversight team would agree on the assessment process, for example, whether the government and non-government members work separately and then discuss results, or the two groups work together. The latter approach is likely to be more efficient.
- an external assessment led by a nongovernment stakeholder, with technical and
  logistical support provided by government.
  An external assessment will be managed by
  the development partner, including helping
  establish the oversight team, preparing the
  concept note, and appointing the assessment
  manager (who will then establish the
  assessment team). In any case, he government
  should chair the oversight team. This model
  may be preferred by governments which have
  capacity, resource and time constraints or that
  prefer the assessment is directly managed by a
  non-government stakeholder.

The model chosen will depend on the country situation, including the resources availability, capacity and preference of the government. The key steps in the assessment process are the same for each model but the composition and arrangements for establishing the oversight team may vary.

# **1.3.** Identify resource requirements and funding sources

As precise resource requirements will vary from country to country, a standardized budget for PEFA assessment is not possible. Resources required will depend on many factors, including:

- the scope of the assessment (baseline or successive, CG or SNG);
- assessment model (in accordance with country circumstances);
- predicted ease of obtaining information;
- extent of centralization of responsibilities;
- amount of travelling that may be involved;
- language and the need for translators;
- the use of consultants;
- international or intra-country travel requirements, including number of field work and reporting missions planned.

Resource requirements will be specified in the concept note/ToR (see step 3) in the form of a table itemizing the planned costs of the assessment as set out in table 1. Successive assessments, using PEFA 2016 when the previous assessment used PEFA 2011 or 2005, will require additional resources compared to a baseline assessment only as a result of the additional work required in benchmarking performance changes using the earlier methodology (see section 3.1, volume III of the PEFA handbook).

The resource requirements should also take into account the human resources necessary to finalize the report after quality assurance (QA) and any role that the assessment team might be required to play in contributing to reform action planning. For example, significant additional information is often required to fill gaps identified after the first round of comments are provided on the draft report. Translation between local language and the language of the final assessment can involve significant costs and should be considered during the cost estimation process.

Table 1. Resources required for PEFA assessment

Budget item		Resources required
Assessment team		
Consultant fees (#consultants x #days)		\$
Staff costs (#staff x #days)		\$
Travel costs (#days, #trips)		\$
Accommodation (#days)		\$
Per diem (#days)		\$
Training facilities hire (#days)		\$
Catering (people x unit price)		\$
Other incidental costs (translation, photocopying etc.)		\$
	TOTAL	\$

# 1.4. Appoint an assessment manager

The assessment manager is the day-to-day manager of the assessment process. The assessment manager is responsible for the following activities as agreed with the oversight team:

- Establishing the assessment team (assessment team), its size, composition, sourcing, procurement of consultants, qualifications and training or familiarization requirements. The higher the quality and capability of the assessment team, the greater the chances of a high-quality assessment.
- Preparing the assessment timetable and meeting schedule, covering preparatory work (including initial learning workshop), the assessment process and any follow-up arrangements, such as an ex-post presentation of the assessment. It is important that the timetable allocate adequate time to carry out the assessment including accessing data, meeting the key people, and writing and reviewing the report.
- *Specifying the technical definitions*, i.e., level of government (CG or SNG), structure of

- the government (budgetary units, extra budgetary units and public corporations), terminology (including comparability with the International Monetary Fund's Government Finance Statistics), main data requirements and likely sources;
- Ensuring compliance with the PEFA Check, a quality assurance process which takes place both at concept note and draft report preparation steps and is monitored by the PEFA Secretariat, as explained in Annex 1.2 of this document.

The assessment manager should ensure the PEFA report includes an overview of changes in performance ratings in the case of a successive assessment (see Annex 4 of volume III of the PEFA handbook).

The assessment manager may also be the team leader of the assessment team. If the assessment manager and team leader are different people, the assessment manager should confer periodically (e.g., once a week) with the team leader so that problems such as cancelled meetings or the unavailability of data can be resolved promptly.

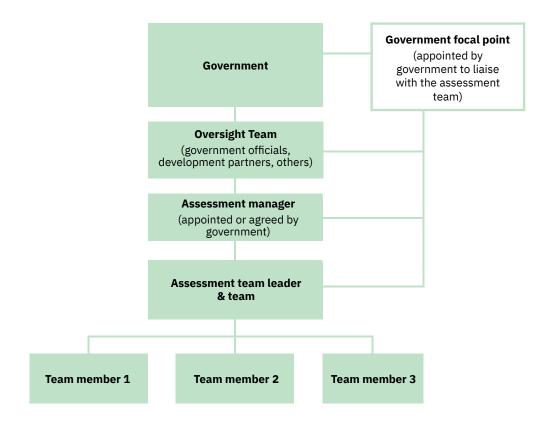
# **1.5. Appoint a government liaison officer**

It is helpful if the government appoints a liaison officer (LO) for the assessment (sometimes called focal point). This person will be the first point of contact within the government and will liaise with all interested stakeholders within government, development partners, the oversight team and the assessment manager. The LO will facilitate data access for the assessment team and follow up on data gaps and additional documents on request. If required, the LO will provide logistical support such as arranging travel and accommodations. Depending on the assessment model chosen, the assessment manager and the LO may be the same person.

# STEP 2: DEVELOP THE CONCEPT NOTE OR TERMS OF REFERENCE

Once all key stakeholders have agreed in principle to undertake a PEFA assessment, the next step in the PEFA process involves developing the concept note or ToR. (The lead agency will determine whether the appropriate title for this document is concept note, ToR or other title depending on their own procedures.) The primary role of the concept note/ ToR is to set out the agreed purpose, objectives, scope, timing and resources for the assessment.

Figure 1. Organizational structure for a PEFA assessment



# 2.1. Prepare a draft concept note or terms of reference

The purpose of the concept note is twofold: firstly, it serves to plan and guide the assessment process by articulating the objective, time frame, scope etc. of the assessment. Secondly, it serves to inform stakeholders of the upcoming assessment and seek their input and feedback to the process. It is therefore important that the draft and final concept notes are widely shared and that the final concept note is ready well in advance of the start of the assessment fieldwork (ideally, at least two weeks before).

The concept note/ToR describes the background and context of the assessment, and its objectives and purpose. The document also describes the scope and coverage of the assessment and the management, QA arrangements, skills and resources required. It details the assessment's methodology, timeframe and desired outputs and outcomes. Once completed the concept note/ToR will serve as the basis for formally obtaining the support of government and non-government stakeholders and confirming the sources of funding.

The scope and purpose section of the concept note/ ToR provides the reasons for the assessment and describes how it relates to the PFM and public-sector reform agenda of the CG or SNG. It specifies which part of the public sector will be covered and includes a table that identifies the main units of government to be covered by the assessment. The discussion of the purpose of the assessment will reference the application of the 31 indicators and the structure of the PEFA report as described in the PEFA 2016 framework document. If the assessment is to exclude any sector (such as defense) or area of PFM, this should be stated and explained.

If one or more indicators will not be used in the assessment, the concept note/ToR will note that fact and will provide a clear explanation. As noted in the PEFA 2016 framework document available at pefa.org, under PEFA Framework, assessments that score less than two-thirds (21) of the PEFA indicators should be referred to as "partial PEFA assessments" to distinguish the assessment from

comprehensive application of the PEFA methodology. Nevertheless, partial use of the framework should be considered with care because there are many interrelationships between indicators that may be lost if some information is not collected and assessed. It may be appropriate to use particular indicators or dimensions for a specific purpose, for example, for analysis of a specific set of processes, such as budget planning, budget transparency or internal control, or as part of a government's own internal monitoring and evaluation (M&E) system.

The timing of the assessment in the budget cycle of the host country is critical to its smooth implementation and quality. If the assessment coincides with the later stages of budget preparation, or with other in-country development partner missions, it may be difficult to get meetings and information from senior officers. The assessment should not impede government officers from carrying out their operational roles and responsibilities, so it needs to be timed when key officials are available and data for the relevant fiscal years is available.

The concept note/ToR identifies the stakeholders, the extent of their involvement in overseeing the assessment and whether the assessment is government-led, joint or non-government led. Information on the composition (names, positions, and respective organizations' areas of expertise) and the budget resources of both the oversight team and assessment team is also presented.

The concept note/ToR explains how the assessment is to be performed, including the methodology to be applied, QA arrangements, main references and information sources, relationship to other assessments (including previous PEFA), time frame, consultation and reporting. The assessment manager is usually responsible for preparing the concept note/ToR and the oversight team will normally provide direction to the assessment manager on the objectives, scope and coverage of the assessment and approve the CN/ToR. Based on the scope of work, timing considerations and the model of assessment being used, the assessment manager will prepare initial estimates of the size of the assessment team,

its composition (staff, international and local consultants) and required expertise (including minimum requirements in terms of skills, local knowledge, etc.), training requirements, budget, funding sources and timetable.

The concept note/ToR usually does not exceed 12 pages. Further guidelines on the preparation of a concept note/ToR for assessments at both central and sub-national governments are provided at annex 1.3. The annex also provides links to the Word templates and instructions available at pefa.org.

The levels of government to be assessed should be clearly defined (e.g., central government (CG), subnational government (SNG), or sample of SNGs). The team, person-days and average costs will depend on the scope and nature of the assessment, and the size of the country. If a previous assessment has been conducted, this may require additional data collection for tracking performance changes using a previous version of PEFA methodology, as explained in Box 3 in section 3.2. In the case of a successive assessment, the requirement to measure and document performance changes over time should be clearly and adequately explained in the concept note/ToR. While additional data collection may require more time and resources, comparison with the previous assessment that used a previous framework version brings added value to the exercise since it provides an overview of the overall progress on PFM systems performance and the impact of any reforms undertaken between the assessments. Therefore, it is recommended that countries undertaking successive assessments that use3d a previous PEFA framework version also carry out a comparison with the previous assessment following the Secretariat guidance available at pefa. org under User Guidance and provided in the Annex 4, PEFA Handbook Volume III.

A PEFA assessment should be planned and conducted as quickly as possible, otherwise it loses relevance. However, the timetable needs to include sufficient flexibility to accommodate unforeseeable complications and to provide time to fill information gaps after initial comments are received from the reviewers.

### 2.2. Peer review

Once a draft of the concept note/ToR has been prepared by the assessment manager and approved by the oversight team, the concept note/ToR is shared with the government and/or other relevant government institutions or officials that are not already part of the assessment team and with other peer reviewers. The draft concept note should be submitted for peer review well in advance of the launch of the assessment, i.e. before the in-country field work starts.

To get the PEFA Check, the draft concept note/ToR should be reviewed by at least four peer-reviewers representing four independent institutions. One of these institutions should be the government assessed and one should be the PEFA Secretariat. It is important to have a range of peer reviewers for the concept note to ensure that all important issues have been addressed at the beginning of the process. Peer reviewers other than the PEFA Secretariat should have a good understanding of PFM in the country being assessed.

The peer review of the concept note/ToRs takes approximately 10 business days.

The draft concept note/ToR should also be distributed to all PFM development partners locally for information in addition to selected PEFA reviewers.

# 2.3. Finalize concept note/ToR

Next, the assessment manager will update the concept note/ToR to reflect peer review comments. The final concept note/ToR is then ready to be approved by the oversight team and submitted to the PEFA Secretariat and other peer reviewers (in accordance with the PEFA Check requirements) as the final version. The PEFA assessment field work should not start before the concept note is finalized and distributed to all assessment stakeholders, including government entities and development partners as appropriate.

# 2.4. Preparation for the PEFA Check

The assessment manager is also responsible for ensuring an independent QA process. This is important for the credibility of the assessment report to all stakeholders. The QA process needs to check for accuracy and quality of supporting evidence and for compliance with the PEFA methodology. The PEFA Check 'quality endorsement process' developed by the PEFA Secretariat ensures that the assessment and the QA process have followed recognized good practices in planning and implementation. The requirements for the PEFA Check are described in Box 2, and in further detail in step 7 and in annex 1.2. Box 3 summarizes the key assessment management and QA arrangements.

# STEP 3: PREPARE FOR THE **ASSESSMENT**

Step 3 of the PEFA assessment process involves identifying and establishing the requirements to achieve the assessment objectives. This includes mobilizing the assessment team, identifying data requirements and sources, planning field work and interviews, and preparing data bases and templates for retention and storage of information collected.

An important part of this step is collecting and reviewing all available relevant information and data that can be obtained before field work commences. This could include previous PEFA reports and other analytical assessments as well as existing government data. Collecting as much information and data as possible in advance of field work and meetings will

### Box 2: PEFA CHECK criteria

- The draft concept note is submitted for peer review before the in-country assessment field work starts. The draft concept note/ToR is submitted to reviewers representing at least four PFM institutions. The peer reviewers should include the government assessed and the PEFA Secretariat and at least two other independent institutions from within or outside the country, such as development partners, PFM related NGOs, civil society groups or other governments.
- 2. A final version of the concept note is shared with all peer reviewers
- 3. The complete draft PEFA report is submitted to all peer reviewers for review. The peer reviewers should include the government assessed and the PEFA Secretariat and at least two other independent institutions from within or outside the country, such as development partners, PFM related NGOs, civil society groups or other governments. Peer reviewers are expected to provide comments or acknowledge "no comment" if they consider no changes are needed.
- 4. A revised draft PEFA report is prepared by the assessment team attaching a matrix with peer reviewers' comments and assessment team responses. The PEFA Secretariat carries out a followup review which evaluates whether its comments have been addressed.
- 5. The final report is reviewed by the PEFA secretariat to ensure that the compliance indices for dimensions and indicators and the report coverage index are both higher than 85 percent. If any of the indices scores is below 85 percent, the PEFA secretariat will inform the assessment manager and highlight areas where compliance or coverage can be improved to meet or exceed 85 percent.
- 6. The assessment management and quality assurance arrangements are described in the PEFA **report** as illustrated in Box 3.

allow time in the field or in meetings to be used more effectively for clarification, detailed discussion and collection of missing or supplementary information.

### 3.1 Mobilize the assessment team

The assessment manager will identify, assemble and mobilize the assessment team. A mix of technical skills and expertise on the assessment team is required to cover all facets of the PEFA assessment including macroeconomics, budget planning, preparation and execution, debt management, public sector performance measurement, capital and asset management, accounting, revenue administration, procurement, internal control and audit. The core assessment team members should be experienced PFM practitioners, ideally with prior knowledge of the country or government being assessed. The core members may be complemented by additional input from specialists in particular areas not covered by the core members. If expert consultants need to be hired, sufficient time should be built in to the planning stage to undertake procurement and secure the necessary

expertise. Ideally, all members of the assessment team should start fieldwork at the same time.

The assessment team is headed by a team leader, who is responsible for the quality of the assessment. The team leader needs to have previous experience in leading preparation of PEFA assessments. The team leader needs to have good leadership, communication and organizational skills as well as the ability to build strong working relationships with the assessment team members and between the assessment team and client country officials and other stakeholders. It is important that all assessors on the assessment team have good analytical and written communication skills. The team leader and assessment team members must also understand the linkages between the different components of the PFM system and the impact of the performance of each component on the broad outcomes of fiscal management. The assessment manager will be responsible for establishing individual concept note/ToRs for assessment team members.

# Box 3: Assessment management and quality assurance arrangements

### PEFA assessment management organization

- OT chair and members: [name and organization of each]
- AM: [name and organization]
- Assessment TL and team members: [name and organization of each]

### Review of CN and/or ToR

- Date of reviewed draft CN and/or ToR:
- Invited reviewers: [name and organization of each, or identity of the group, e.g., the oversight team]
- Reviewers who provided comments: [name and organization of each, in particular the PEFA Secretariat and date(s) of its review(s), or identity of group, e.g., the OT]
- Date(s) of final CN and/or ToR

### Review of the assessment report

- Date(s) of reviewed draft report(s):
- Invited reviewers: [name and organization of each, in particular the PEFA Secretariat and date(s) of its review(s), or identity of group, e.g., the OT]; and reviewers who provided comments: [name and organization of each

The size of the team will depend mainly on the scope of the assessment and the country context. If the assessment covers both CG and SNGs, or CGs with geographically dispersed de-concentrated entities, it may be more practical to have a larger team to allow all parts of the assessment to be performed around the same time.

The assessors will need to work as a team, but one person (preferably the team leader) should be responsible for coordination, providing work plans, setting timetables, calling internal team meetings and preparing the draft report. A crucial deliverable will be submission of a draft assessment report to the oversight team, with peer review by at least four independent PFM institutions, to be eligible for PEFA Check. The team leader will be responsible for ensuring all contributions are made on time, and the report is prepared as a coherent, integrated assessment not simply a collation of separate individual contributions. This is particularly important in the case of an assessment of a set of SNGs where a consolidated report has to be prepared.

The evidence-based nature of the PEFA assessment, combined with a strong independent QA process, helps to reduce the risk of bias or unsubstantiated assertions. If external expert staff from PFM institutions or external consultants are used for all or part of the assessment, it is important that they have knowledge of the country's institutions and systems. Although external experts may sometimes be necessary due to the scope and complexity of PEFA 2016, working with local consultants will facilitate communication with the government team, enhance understanding of the PFM system and the context in which it operates, and help to fill data gaps after completion of the main field work. Involving local consultants also strengthens country capacity to undertake PEFA assessments.

The assessment manager will be responsible for establishing individual ToRs and making arrangements to mobilize the assessment team. The assessment manager will also establish protocols for communication with the team leader prior to the field work.

# 3.2 Identify data requirements and sources

The assessment manager needs to identify data requirements and sources as part of the initial phase of information gathering and planning for the field work. Based on the concept note/ToR, and following discussions with the assessment manager, the team leader makes an initial data request to the relevant government officials, possibly through the assessment manager or the assessment liaison officer. The request should allow enough time for the information requested to be provided and examined before the main field work begins. The data requirements will reflect the scope of the assessment. Key documents will include budget documents, PFM legislation, financial reports, relevant procedures, rules and regulations.

The list of data requirements and the sources identified by the assessment manager will help inform the scheduling of meetings with key government officials (see task 3.3). Further details on data requirements and sources are set out in volume II and III of the PEFA handbook. A set of data requirements and data sources is presented in Annex 1.4.

The data required for an assessment may differ between countries according to institutional circumstances. Training at the commencement of the field work will help officials and stakeholders better understand the particular data requirements and sources.

In establishing data requirements, it is important that definitions and coverage be clear (e.g. SNG versus de-concentrated CG entity; domestic arrears, extra-budgetary units, classification of public corporations). The glossary accompanying volume II of the PEFA handbook provides definitions of many terms used by PEFA, but users should be careful to ensure that the definitions used in the country being assessed are consistent with the ones used by PEFA. Clear and consistent definitions are necessary for the assessment team to correctly assess performance.

# Box 4: Data required for tracking performance changes from a previous assessment

### Tracking performance changes where the previous assessment used PEFA 2011 or PEFA 2005.

Tracking changes over time needs to apply the same methodology as the previous assessment. Where the previous assessment used an earlier version of PEFA (i.e., PEFA 2011 or PEFA 2005), a direct comparison of scores with PEFA 2016 will not be possible because of changes to measurement and scoring of indicators and dimensions.

### Tracking changes using PEFA 2016

When applied for the first time, the PEFA 2016 Framework establishes a new baseline for subsequent PEFA assessments. Therefore, the future successive assessments will not require reference to an earlier PEFA version and the changes can be explained using only the current and previous scores and narrative explanations. To track performance changes since previous assessment using current data, prepare a separate annex to compare scores and provide brief explanation of changes applying PEFA 2011 or PEFA 2005.

Further information is provided in Annex 4 of Volume III Guidance on reporting performance changes in PEFA 2016 from previous assessments that applied PEFA 2005 or PEFA 2011.

# 3.3. Prepare schedule/agenda for the field work

### FIELD WORK TIMETABLE

The field work in relevant host country institutions will be coordinated through the assessment manager and/or oversight team. An itinerary setting out the timetable for meetings, names and positions of stakeholders to be interviewed, topics, key issues and questions to be addressed, and requests for supplementary data, should be agreed with the host country before the start of field visits.

It is recommended that the PEFA assessment be planned and conducted within a short time period. Otherwise, the assessment loses relevance and consumes extra resources. Nevertheless, the timetable included in the concept note/ToR contains sufficient flexibility to accommodate unforeseeable complications and to provide sufficient time for filling information gaps. It should also take into consideration peak periods, holidays, and cultural or religious events of significance in the country.

# 3.4. Specify the communication and reporting requirements

The oversight team and assessment team will set out the PEFA assessment communication and reporting requirements during the planning phase. These requirements should include periodic briefings and briefing notes from the assessment team to the oversight team as well as discussions with the oversight team and senior government officials on initial findings at the end of the field work and on delivery of the final report.

# PHASE TWO: FIELD WORK

The PEFA assessment process itself can be organized so that counterparts and stakeholders build a common understanding both on the "as-is" situation and possible and desirable reform options.

Assessment teams will meet government officials across the PFM cycle and get a detailed understanding of regulatory frameworks, practices, individual actors, ongoing and stalled reform plans and challenges. Only a part of the information and ideas exchanged during the assessment process will typically be documented in the final PEFA report.

Phase two involves the field work to collect in-country evidence and information needed to score assessment dimensions and indicators (data collection having started in step 3) and undertake data analysis needed for writing the PEFA report and annexes. At the same time this phase will also prepare the ground for reform dialogue. The field work phase often commences with an initial workshop for government officials, including representatives of the legislature and supreme audit institutions, and oversight team members and development partners. The purpose of the workshop is to explain the PEFA 2016 framework and methodology and the scope of the assessment. Thereafter, this phase

04 Assessment 05 PHASE 2. FIELD and analysis

involves extensive data collection and analysis by the assessment team, and meetings with oversight team members, senior government officials, development partners and other stakeholders.

Field work typically requires up to four weeks in country depending on the size, scope, and coverage of the assessment and on other country circumstances.

# **STEP 4: ASSESSMENT LAUNCH**

The assessment launch aims to broaden country-level support for the project. It also aims to strengthen awareness and understanding of the PEFA framework and assessment process, as well as the information needs of and expected benefits from the activity. An effective launch can help to cement cooperation among stakeholders and allay concerns about demands to be placed on government officials and about the use of information being requested. It is important to stress that the PEFA assessment is not evaluating the performance of individual officers. It will also help to manage expectations about the results and use of the PEFA assessment. The launch process usually includes briefings of high-level government officials and a separate training workshop for operational management, their staff and other people who will be involved in the assessment or expected to provide data.

# 4.1 High level briefing to senior officials

The government is the beneficiary of the PEFA assessment and the owner of the final report. It will also be responsible for using the report findings as input to PFM reform plans and actions. Therefore, it is crucial that senior officials and ministers be aware of the assessment activities and the importance of providing full and accurate information. Senior officials have a crucial role to play in ensuring that information is provided to the assessment team. Their ownership, understanding and cooperation is vital to success.

The briefing of senior officials is usually delivered when the field work begins so that they are aware of the itinerary and the need for their staff to provide data and meet with the assessment team. A separate briefing at the end of the field work, to report on progress and next steps, is also useful.

These briefings normally provide a brief overview of PEFA, how the current assessment relates to other initiatives and to any previous PEFA, and the main elements of the assessment process for the country. The briefings include an overview of the information to be collected, the organizations to be contacted, and the timeframe and deliverables for the assessment. Before these briefings, the members of the assessment team must ensure that they are aware of country circumstances, such as the main features of the economic situation and outlook, and any significant recent developments and areas of sensitivity or importance to the government. This knowledge will help to ensure that the briefing is relevant and useful to the recipients. The high-level briefing supplements the separate launch workshop (see 4.2).

## 4.2 Assessment launch and workshop

A formal launch event provides the opportunity to explain the objectives, methodology and application of PEFA 2016 to those in government who will have the most direct contact with the assessment team doing its field work. This event usually involves a general overview of the main features of PEFA, how it will be applied based on the concept note/ToR, and the potential benefits to the beneficiaries.

It is important that government officials and those other individuals involved in contributing or benefiting from the assessment know what is required and why. Participants in the launch would usually include the heads of the key central agencies, such as the prime minister's or president's office, MoF, revenue agencies, economic and planning ministries, heads of at least the main spending ministries, civil society organizations/representatives, etc.

Training in the use of the PEFA Framework is highly recommended prior to the commencement of the field work, irrespective of the assessment model or scope. Training would be expected to include an explanation of the framework, the methodology for assessment of indicators, the structure and content of the report, the process for implementing the assessment, and the next steps after the assessment is completed, such as the multi-stakeholder dialogue on strengths and weaknesses of PFM and actions to improve performance. Training in PEFA objectives and methodology can be covered in 1-3 days, depending on the depth of detail that is considered necessary.

# **STEP 5: DATA COLLECTION AND ANALYSIS**

The main objective of the field work is to collect and analyze data and prepare a preliminary assessment of scores for each assessment dimension and indicator while at the same time also prepare the ground for reform dialogue. The field work also helps to identify and fill any gaps in the information required to score the dimensions and to complete all parts of the draft report, including recommended tables and narrative content.

If the assessment is the first to use the 2016 Framework, it is necessary also to score each of the dimensions and indicators by also applying the previously used framework (ie 2005 or 2011 as the case may be). I is more efficient to collect the additional data for this in the same interviews as for the assessment using the 2016 framework. Time should be allowed for this.

# 5.1 In-country data collection

Data obtained prior to the field work will always need to be supplemented with additional in-country data collection. In-country data collection includes any relevant legislation, rules and regulations and documents that were not provided in advance of the field work. Data collection also involves interviews and meetings with members of the oversight team, senior government officials and other key stakeholders such as members of the legislature, development partners and civil society organizations/ representatives. Interviews and meetings are useful for accessing data and for validating and cross referencing other data or information that has been provided. It is important to corroborate the information that has been collected from the government with non-government stakeholders. For example, interviews with taxpayers' organizations, business associations, chamber of commerce, etc. can help verify whether rules and regulations governing access to information or appeals practices are carried out in practice.

Assessors will need to ensure that there is sufficient data to address all aspects of the scoring requirements and content of the report (as per the report template available at pefa.org and Volume III of the PEFA handbook). If not, it will be necessary to issue a follow-up data request. This request should explain why additional information is needed. Details of the data requirements and sources for each indicator and dimension are included in volume II of the PEFA handbook. Details of additional requirements for the PEFA report tables and narrative are explained in volume III of the PEFA handbook.

There should be a clear cut-off date for the collection of information, otherwise the report will always be a work in progress awaiting further information. The cut-off date is normally the date by which comments on the draft report are due to the assessment team. This should be specified in the CN/TOR.

# 5.2 Data analysis and initial scoring of indicators

Data analysis and the scoring of dimensions and indicators are recorded in tables and spreadsheets during the field work phase. If time permits it is also useful to commence initial drafting of the report during this phase. In particular, introductory sections and report annexes relating to data can be drafted at this point. More detailed analysis of the implications of results for groups of indicators, referred to as pillars in the PEFA framework, the budget outcomes and internal control elements usually takes place after basic scoring and narrative explanations are well advanced.

It is important that assessors also verify that all necessary information has been collected. Experience indicates that it often takes considerably longer to obtain additional information if a request is submitted after the conclusion of field work, particularly if the assessment team is not based in the country.

Guidance for assessors on measuring the indicators and dimensions is provided in Volume II: PEFA Assessment Fieldguide. Guidance on report content is provided in *Volume III: Preparing the PEFA Report*. In addition, excel spreadsheets for calculation of PI-1, 2 and 3 are available on pefa.org. Responses to frequently asked questions about the application of the PEFA framework can also be found on the PEFA website at pefa.org under User guidance.

Depending on the scope of work and the resources and time available, the assessment team should seek to obtain information on the causes of the good and poor performance identified in the analysis of the indicators and dimensions. Where it is not possible to do so, or the reasons for the poor performance are beyond the scope or resources of the assessment, the assessment team should provide guidance on the further analysis that would be required to identify the causes of the poor performance.

# 5.3 Field work exit presentation: initial findings and data gaps

It is the usual practice for the assessment team to make a presentation to the oversight team and senior government officials on the initial draft findings of the field work and data analysis at the conclusion of the field work (and sometimes half-way through the mission). This presentation provides an opportunity to highlight any information or data gaps and to develop a plan and timeline for capturing and forwarding needed information to the assessment team.

# PHASE THREE: THE PEFA REPORT

Phase three of the PEFA assessment process involves preparation of the PEFA assessment report. The primary audience for the PEFA report consists of government policy makers, senior officials, heads of key agencies and main ministries, development partners, civil society organizations etc. The report is intended to be owned by the government and is expected to inform PFM and associated reform initiatives. For the assessment to serve its purposes, it is crucial that government be engaged in all phases of the assessment, provide input and comments throughout the process and understand the rationale behind the report content, including scores.

The reporting phase can take up to two or three months. The time required is crucially dependent on the availability of sufficient information from the data collection and analysis phase and the timeliness of consultation and peer review. Any delays in obtaining sufficient data to validate scores, or slow feedback and peer review can have significant impact on the time taken to finalize the report. Local consultants are often very effective in closing the data gaps when they have strong connections with relevant officials and understand the processes for obtaining the data needed.

It is expected that PEFA reports will be published by governments and made available to those interested within and outside the country covered by the report.

80 report and publication 07 Peer-review and 06 Draft report The PEFA Secretariat maintains a database of all PEFA assessment reports submitted since the program commenced. All reports published by governments are also available to the public on the PEFA website at pefa.org under assessment data and reports.

# STEP 6: DRAFT PEFA REPORT

The PEFA report should provide a detailed and integrated assessment of a country's PFM performance.

It should also assess the extent to which PFM performance has changed since earlier assessments. Comprehensive guidance on preparing the PEFA report is provided in volumes II and III of the PEFA handbook.

# 6.1 Prepare initial draft PEFA report

The draft report is prepared as soon as possible after the field work, with any supplementary data being incorporated when it is received. Extensive guidance on preparing the draft report is provided in volume III of the handbook.

As noted in the previous section, a basic outline for the report format and content can be created during the field work phase when some of the information required for the introductory chapter is available.

ATs will also usually commence scoring and drafting the narrative of section 3 of the report (assessment of PFM performance). This can help with early identification of any gaps in data or additional data required to corroborate the information that has been collected.

It is good practice to present the preliminary PEFA findings (including both scores and preliminary analysis) to the government. Following discussion of the findings with government officials, the assessment team will finalize the first draft of the report for peer review.

# STEP 7: PEER REVIEW AND REFINEMENT OF THE DRAFT REPORT

Peer review of a PEFA report is intended to provide an independent assessment of the report content. It is most effective where the reviewers, either individually or collectively, have a sound knowledge of the PEFA framework and the country or SNG being assessed. The four reviewers have different roles:

- The role of government is to verify that data and evidence is correct and complete and assess whether conclusions and scoring reflect reality as experienced by government.
- The role of the PEFA Secretariat is to ensure that the PEFA Framework has been applied correctly, including that scoring is adequately evidenced and that the report structure and content follows the guidance provided.
- The role of the other two peer reviewers (two PFM independent institutions) is to provide an independent review of whether the data and evidence is credible and reflect reality on the ground. These peer reviewers will therefore have to have a good knowledge of PFM in the country. The use of peer reviewers without current country knowledge is discouraged. To ensure that all major aspects of the report are adequately reviewed, there might be need to involve more than two reviewers in addition

to Government and the PEFA Secretariat. These reviewers could include, for example, an internal PFM reform group, an academic with understanding of country PFM, other governments, or development partners.

When the report has been peer reviewed, the assessment team can have more confidence that they have produced a high-quality report and users of the report can be confident that it has been subject to informed external scrutiny and refinement.

The peer review process can only be effective if the assessment team addresses peer reviewers' comments. This can be done either by making appropriate changes to the report, or by giving a reasonable explanation why the changes suggested by the comments are not appropriate.

The process of peer review is monitored by the PEFA Secretariat. This is part of the six-point PEFA Check QA process, explained in annex 1.2. It is essential for every assessment seeking to achieve PEFA Check recognition to complete this step comprehensively.

# 7.1 Submit draft report for peer review

The draft report is usually shared with a minimum of four peer reviewers (representing four independent PFM institutions) for comment and suggested refinement as discussed above.

The Secretariat will also examine whether the scope, approach and findings presented in the draft report are consistent with the requirements presented in the concept note/ToR.

PEFA Check reassures the users of PEFA reports that a reasonable consultation and peer review process has been conducted as part of the assessment. It provides the opportunity for the assessment to be critically reviewed by government and independent professionals before it is finalized.

Peer review of the draft report will take at least 15 business days. More complex or multiple reports such as a group of SNG reports may take longer.

## 7.2 Response to peer review and comments matrix

The initial draft report should be refined in response to comments. The revised draft assessment report must be accompanied by a separate matrix setting out peerreview comments and the assessment team's response.

Following the initial peer review, some assessments may also conduct a validation workshop where the government, and sometimes development partners, can provide their comments to the draft report.

The draft report discussions may also coincide with additional in-country meetings to discuss details and explain the conclusions reached by the assessors as well as addressing any remaining gaps in data collection or verification.

# 7.3 Revised draft submitted to peer reviewers for follow-up review

Once the revised draft report is completed, the review matrix is finalized by the assessment team and the draft report and separate matrix of peerreview comments with assessment team responses is submitted to peer-reviewers for follow-up comments. Ten business days should be allowed for the follow-up review.

# STEP 8: FINAL PEFA REPORT AND PUBLICATION

After follow-up review, validation and refinement, the PEFA report will be presented as a final report to the government. Governments are expected to publish their reports in the interests of transparency and to encourage dialogue on development and implementation of further reforms. Most PEFA reports are published and copies are also made available on the PEFA website when the Secretariat is informed that the government has approved publication.

# 8.1 Presentation of final draft PEFA report to Government

Presentation of the final report by the assessment team or report sponsors to the government is often accompanied by a briefing arranged with the assessment team, oversight team, senior government officials and development partners. Sometimes governments hold a dissemination workshop with a wider audience to explain the key report messages and outline their response and proposed follow-up action.

The presentation of the final report provides the opportunity to commence a dialogue on the need for, and sequencing of, further reform initiatives (see step 9).

# 8.2 Submission of final draft report to **PEFA Secretariat (PEFA Check)**

The assessment manager initiates request for the PEFA Check endorsement as part of a formal quality assurance process, managed by the PEFA Secretariat. Awarding of the PEFA Check is subject to meeting the criteria and process set out in annex 1.2. The PEFA Check endorsement is issued by the PEFA Secretariat.

# 8.3 Government approval of final PEFA report

Following the PEFA Check, the final report is provided to the government for approval. The final report is owned by the government, not the sponsor, development partner or the assessment team.

# 8.4 Publication of the final PEFA report

Acceptance of the final report is expected to be followed by public release on the government website and often a dissemination event involving interested organizations and officials. The government's willingness to publish will often be affected by the extent of its involvement in the process and acceptance of the report findings. The likelihood of publication can be enhanced if a PFM reform follow- up program has

been or is likely to be developed that is consistent with the PEFA report findings.

The PEFA Secretariat will publish the report on its website if authorized by the government in writing, or if the report has already been published by the government or by the government's development partner. Authorization can be in the form of an e-mail or official letter. The final report is usually published on a government website and on the PEFA website in quick succession. It is important that the PEFA secretariat is informed when the government authorizes publication, otherwise it may not be recorded as public on the PEFA website.

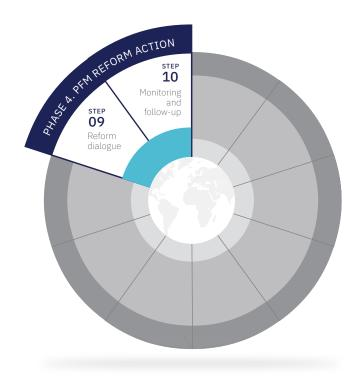
# PHASE FOUR: PFM REFORM ACTION

Phase four focuses on actions to be taken after the PEFA assessment has been completed. This phase is necessary to make effective use of the assessment. Indeed, it is not clear whether an assessment would have any value without this phase. However, assessment funding agencies should aware that as Phase 4 follows the completion of the PEFA report, it will require additional resources to be undertaken.

In this phase, the assessment stakeholders should work to ensure that the completed assessment informs initiatives to strengthen PFM, that it facilitates stakeholder cooperation and that it serves as a common information pool for any subsequent diagnostic or PFM reform work. As mentioned in the previous section, a final assessment workshop is usually held to disseminate the report to all interested stakeholders (e.g. government, development partners, civil society organizations and representatives etc.). Although the PEFA does not include recommendations, such a workshop can provide the transition to the use of the assessment as input into further work on PFM reform.

While the end-to-end PEFA assessment process should be organized to ensure ownership, build capacity and facilitate consensus among stakeholders, the emphasis of phase IV is on the process after the PEFA report is completed. In this context good PFM performance is determined by the ability of the PFM systems to support the effective and efficient achievement of political objectives while maintaining macro-fiscal control as measured by the three-main fiscal and budgetary outcomes - aggregate fiscal discipline, strategic allocation of resources and efficient service delivery.

More detailed guidance on how to utilize PEFA assessments to support reform initiatives is included in Volume IV of the PEFA Handbook. Volume IV provides guidance to countries on the issues that need to be considered in developing effective reform initiatives, strategies or action plans design to address each country's unique situation.



# **STEP 9: REFORM DIALOGUE**

Following completion of the PEFA report, the government should continue the dialogue among stakeholders on the implications of the assessment findings for PFM. The PEFA report can be an important catalyst for change. However, the report alone is not sufficient to develop a reform plan. While the PEFA report can provide clear, evidence-based conclusions on the strengths and weaknesses of PFM, reform initiatives need to take into account non-technical factors that impact on PFM including government policy, country capacity, political commitment and the country's economic development strategy. Policy makers and reformers should therefore examine overall PFM performance and prioritize improvement of weaknesses in the context of specific country circumstances and priorities.

The dialogue on PFM reform that is generated by the PEFA report is a crucial step towards identifying the needs and priorities for measures to improve PFM system performance. These could be formalized in a new or revised PFM reform strategy or action plan in the light of weaknesses identified by the PEFA assessment. The dialogue would be expected to include discussion of other relevant information and focus on the reform priorities, the need for a comprehensive and integrated strategy and reform program, and how such a reform program agenda could be financed and supported.

The length of the dialogue process will depend on the depth and nature of the PFM weaknesses identified in the PEFA assessment report, and the political, legal, institutional and capacity constraints to implementing reform measures. The process may be conducted within the government or may include external stakeholders, such as civil society organizations/representatives and development partners.

Additional guidance on developing and prioritizing PFM reforms following a PEFA assessment is provided in Volume IV of the PEFA Handbook: *Using PEFA to Support PFM Reform*.

# 9.1 Key issues for the reform dialogue

The dialogue would be expected to focus on the PFM strengths and weaknesses and problems identified by the report and address whether there is a need for further analysis of the underlying causes of identified PFM weaknesses. Much can be learned from understanding what is behind areas of strength, including areas of improvement from one PEFA assessment to another. Also, some of the PEFA indicators and dimensions cover only a slice of the relevant aspects of a given aspect of the PFM cycle. While the PEFA reports may provide some insight on

the causes for performance levels, further analysis is sometimes required to gain a better understanding of the technical and non-technical causes.

Understanding the causes is essential for designing the appropriate reform response as well as monitoring the effectiveness and impact of the reforms.

Findings and recommendations of other broad PFM diagnostic tools (e.g. FTE, OBI etc.) or technical assistance reports may be used. The application of other PFM diagnostic tools that focus on individual elements of PFM such as TADAT, DemPA, MAPs etc. may be helpful in providing more detail on the technical aspects of strengths and weaknesses. Some of these tools may have been applied prior to the PEFA assessment, and relevant data and analysis reflected in the PEFA report. At other times, governments may see a need to apply one or more of these diagnostic tools after a PEFA assessment depending on the nature and significance of the weaknesses identified. Countries also rely on their own assessments of underlying issues, such as those issued by think-tanks, fiscal councils, supreme audit institutions, NGOs, or others.

# 9.2 Managing the dialogue

The oversight team may or may not facilitate the process of PFM reform dialogue and planning following the completion of the assessment. Sometimes a separate dialogue will be initiated, led by a senior representative of a central government agency, for example, ministry of finance or president's or prime minister's offices. In circumstances where there is little or no commitment to a formal dialogue, less formal lines of communication within and between government and other stakeholders could be initiated. Such discussions may be at a technical level addressing specific issues or problems that are limited in scope, often focusing on more specific, piecemeal reform initiatives.

While the dialogue involves various stakeholders – including senior government officials, development partners and other key stakeholders – it is the government that should be responsible, and

accountable, for the decisions made. It is important to note that the stages may not always follow in the sequence in which they are listed below, and/or may occur simultaneously. In addition, although the stages are intended to guide the dialogue, it is important to be aware that this will not always a linear process.

- Stage 1: Identify PFM strengths and weaknesses
- Stage 2: Determine the underlying causes of strengths and weaknesses
- Stage 3: Agree the desired PFM outcomes
- Stage 4: Develop and prioritize PFM reform options
- Stage 5: Identify potential constraints to
- Stage 6: Implement reforms/Action plans
- Stage 7: Monitor and evaluate reform implementation (covered in Step 10 of the PEFA process)

# 9.3 Reform design, planning and implementation

A crucial element of the reform dialogue is how to design, sequence and implement the reform priorities identified. Based on the seven stages approach outlined above, the reform dialogue will generally lead to a set of desired PFM outcomes around which the government's reform priorities can be agreed and initiatives developed to address weaknesses identified in the PEFA report (supplemented by further analysis as required). What happens next will depend on the country context.

In some cases, it will make sense for the government to develop a comprehensive program of reform initiatives which is formalized into a new (or revised) PFM reform strategy or action plan. More comprehensive reform strategies or action plans are most appropriate in circumstances where the government has had previous experience successfully developing and implementing reforms, where existing capacities are good, and/or where the government

has established an agreed PFM capacity development program with development partners.

In other cases, a more open-ended, less structured and iterative reform approach focused on specific high priority problems may be more appropriate. This might be the case where reform action plans have been developed previously without any impact, where commitment to reform has been variable over time and where the causes of unsatisfactory performance and progress are not well understood. In these cases, smaller, less ambitious iterative reform initiatives with a focus on continuous feedback and learning may be more effective.

PEFA assessment processes can lead to 'standardized 'one size fits all' approaches to reform if applied without care. While the PEFA scoring methodology embeds good international practices, applied incorrectly, the A to D rating can lead to focusing on improving all low scores without appropriate attention to capacity and other constraints, political priorities, sequencing and importance and other local circumstances. It is therefore paramount that PFM reform action plans are adapted to the country context and that findings from the PEFA report are interpreted and used in a way that reflect the circumstances and priorities of the country in which they are applied.

PFM reform will not succeed without a solid technical foundation. However, equally, technically sound reform initiatives will not succeed without adhering to the following principles:

- Non-technical factors of ownership and interest must be understood, factored in and worked on continuously.
- Other diagnostic analyses including for example FTEs, fiduciary risk analyses, etc. may provide additional information.
- Broader stakeholders' groups should be involved before, during reform design, implementation and evaluation.
- Agility and speed in the assessment process are essential to relevance and impact.

- Ongoing monitoring, learning, feedback and adjustment during reform implementation is key to countering and/or leveraging unforeseen events and constraints
- For PEFA, the assessment process (end-toend) should be leveraged to build capacity and common understanding of reform needs and goals.

# 9.4 Review and approval of reform plans or initiatives

The nature of a PEFA assessment, identifying the PFM weaknesses, and subsequent PEFA dialogue, as we have seen above, provides a sound basis for identifying 'what needs to be done' to achieve a highly functioning PFM system. The challenge for the government and development partners in this dialogue is determining which of the weaknesses are the most important and determining the order in which reforms should be implemented. The latter is determined not only by the importance of the reform to good PFM, but also whether or not implementing the reform is achievable taking into account the prevailing political and institutional environment and other non-technical factors.

It is crucial that prioritization and implementation be driven from the top within government: either the president's or prime minister's office or a senior fiscal and budgetary policy minister, such as the minister of finance. There must be clear accountability and responsibility for achievement of the specific, measurable goals in the plan that are linked to the overall reform objectives, within an explicit and manageable timeframe.

# STEP 10: MONITORING AND FOLLOW-UP

Monitoring and follow-up measures ensure that actions identified are actually implemented and have the intended impact. A process for making changes to the reform plan is required so that objectives are achieved even if there are deviations from original objectives or when the results do not reflect those intended.

# **10.1** Monitor PFM reform progress over time using PEFA

Whether reforms are implemented through a structured, iterative or unstructured approach, it is important to track the actions undertaken, deliverables achieved and hold accountable those who are responsible for carrying out the tasks. It will often be the ministry of finance that will take the lead in developing and sequencing reform activities but also for monitoring implementation. The MoF will determine whether the reform has been successfully implemented, partially implemented or failed to be implemented.

The PEFA framework provides one means of monitoring progress and impact of the reform, but the MoF should also monitor progress with individual tasks. Often full implementation of a task may take several steps over several years.

Individual indicators or dimensions may be used for project progress monitoring, i.e. as an indicator of project implementation results. Progress can be monitored against the implementation of actions/ measures, the outcomes and deadlines achieved measured by specific PEFA performance indicator(s) and/or dimension(s). Successive PEFA assessments can be planned after three or more years to take another cross-sectional snapshot of progress across the entire PFM framework. In this way, PEFA can be integrated as part of the government's monitoring and evaluation (M&E) system with respect to its overall reform program.

Some PFM reforms are not suited to annual monitoring due to considerations of cost and complexity or where it is unlikely that there will be significant change over a relatively short time. Many PFM reforms can take several years to implement and be reflected in improvements in PEFA dimension or indicator scores. Many new governments consider that having a PEFA assessment early in their term of office is a useful check on the status of PFM and serves as a benchmark for reform initiatives. Nevertheless, it is therefore important to ensure PFM reform initiatives or action plans include realistic implementation timeframes.

### 10.2 Review and refine actions

PFM reform is an iterative process and rarely linear in its application. Reforms can encounter roadblocks and constraints and progress can be variable. Governments and development partners may need to respond to those constraints and continually adjust their reform plans.

It is important therefore, that those tasked with implementing reforms provide regular progress reports to those responsible for monitoring progress, often head of the M&E unit. The head of the M&E unit, or other responsible officer, should prepare regular updates for the government to ensure that the PFM reform process is ongoing, transparent and accountable.

Following an adequate period of monitoring and review (usually between three and five years) a successive PEFA assessment should be considered to examine progress more comprehensively. This would restart the PEFA assessment process.

# **ANNEXES**

- Annex 1.1 Summary table: 10 steps for planning, implementing and using PEFA
- Annex 1.2 PEFA Check Guidelines
- Annex 1.3 Guidance on the preparation of a PEFA Assessment Concept Note or Terms of Reference
- **Annex 1.4 Initial data request letter and data template**

# **ANNEX 1.1. SUMMARY TABLE: 10 STEPS FOR** PLANNING, IMPLEMENTING AND USING **PEFA**

		Steps	<b>Key Tasks</b>	Main Issues	Responsibility	Indicative	PEFA
						Timeline	Secretariat
							Support
	1	Dialogue on the need	1.1 Initiate a dialogue	Discussions should focus on:	Government, Development	F-6	PEFA Handbook
	for a PEFA o	on the need	<ul> <li>the purpose, scope, and coverage</li> </ul>	Partners	(Fieldwork date – 6 months)	Volume I: PEFA Assessment	
			<ul> <li>type of assessment</li> </ul>			Process; Annex 1.3 below	
			<ul> <li>timing</li> </ul>				
			<ul> <li>resources and</li> </ul>			Additional guidance and assistance as required.	
			<ul> <li>proposed funding source</li> </ul>				
			May be part of broader public administration reform dialogue				
			May be internal discussion within government or between government and development partners and civil society organizations/representatives				
			1.2 Establish an Oversight Team	The oversight team's role is to govern the process and oversee the PEFA assessment	Government, Development Partners	F-6	
5				The oversight team should include all main stakeholders;			
PLANNING				oversight team members identify and agree:			
Ž				<ul> <li>key responsibilities</li> </ul>			
				• approach to assessment			
			1.3 Identify resource requirements and funding source	Requirements will depend on the scope of the assessment	Government, Development Partners	F-6	
				Need to identify expertise required			
				Calculate staffing and consultancy costs			
				Estimate other costs including travel, translation, administrative support etc.			
			1.4 Appoint the assessment manager	Assessment manager is responsible for day to day management of assessment process	Oversight team	F-5	
			1.5 Appoint a government liaison officer	Government appoints a liaison officer who is the focal point of, or main contact for, the assessment team, whether it is a self-assessment or external assessment	Government	F-5	

		Steps	Key Tasks	Main Issues	Responsibility	Indicative Timeline	PEFA Secretariat Support
	2	Develop the Concept Note/Terms of Reference (CN/TOR)	2.1 Prepare draft of concept note/ToR	<ul> <li>Concept note/ToR specifies:</li> <li>Objectives, scope and coverage of the assessment</li> <li>Size of the assessment team (number), its composition (staff, international and local consultants) and required expertise (minimum requirements in terms of skills, local knowledge), training requirements, budget, sourcing, and timetable</li> <li>Approach and methodology</li> <li>Management and oversight</li> <li>QA arrangements</li> </ul>	Assessment manager; Government, Development partners	F-4	CN/TOR guidelines and template in PEFA Handbook Volume I: PEFA Assessment Process
			2.2 Peer review	The concept note is shared with the government if they are not already part of the assessment team  Four peer reviewers should be requested to review the concept note/TOR and the report (see PEFA CHECK requirements), including Government representatives and the PEFA Secretariat  Allow at least ten business days for review.  This is an essential step for the report to qualify for the process quality endorsement, PEFA check (explained in the PEFA Handbook)	Assessment manager, Peer Reviewers, PEFA Secretariat	F-4	PEFA CHECK Check Guidelines (see Annex 1.2 of PEFA Handbook Volume I: PEFA Assessment Process)
			2.3 Finalize concept note/ToR	Revise concept note/TOR to address peer reviewers' comments  Oversight team approves final concept note/ToR  Submit approved concept note/ToR to PEFA  Secretariat	Assessment manager, oversight team, Government	F-3	CN/TOR guidelines in PEFA Handbook Volume I: PEFA Assessment Process

	Steps	Key Tasks	Main Issues	Responsibility	Indicative Timeline	PEFA Secretariat Support
		2.4 Preparation for the PEFA Check	The PEFA Check 'quality endorsement process' ensures that the assessment and the QA process have followed recognized good practices in planning and implementation.	Assessment manager		•PEFA Check Guidelines (see Annex 1.2 of PEFA Handbook Volume I: PEFA Assessment Process)
3	Prepare for the assessment	3.1 Mobilize the assessment	Assessment manager will identify, assemble and mobilize the assessment team	Assessment manager, assessment	F-2	PEFA Handbook Volume I: PEFA
		team (assessment team)	The assessment team leader leads the assessment work and coordinates the assessment team	team leader and as appropriate government or development		Assessment Process
			The assessment team leader clarifies roles and responsibilities of team members, how the team will function, communicate and coordinate within and outside the team	partner		
		3.2 Identify data requirements and sources	Identify data requirements and sources for indicator set and PEFA report;  Reviewing published/ unpublished data prior to the field work can save significant time and resources	Assessment manager, Assessment team Government representatives	F-1	PEFA Handbook Volume I PEFA Assessment Process includes data request to host country.
			Assessment manager issues an initial data request to relevant officials			PEFA Volume II: PEFA Assessment Fieldguide includes guidance on data requirements, calculations and data sources.
		3.3 Prepare schedule/ agenda for field work	Announce planned field visit and agree agenda and meeting schedule with host country and organizations.	Assessment manager in consultation with government officials and development partners, and assessment team leader	F-1	PEFA Handbook Volume I: PEFA Assessment
			Issue letter confirming arrangements			Process includes template and
			Prepare data bases and templates for retention and storage of information required/collected		dra for	draft letter for mission schedule

		Steps	Key Tasks	Main Issues	Responsibility	Indicative Timeline	PEFA Secretariat Support
			3.4 Specify the commu- nication and reporting requirements	Includes periodic briefings, briefing notes to the oversight team, at end of fieldwork, discussion of final report with oversight team (and senior government officials)	Oversight team Lead agency	F-1	
	4	Launch and introductory training	4.1 High level briefing to senior officials	A special briefing should be provided to senior government officials and members of the oversight team regarding key aspects of PEFA and the assessment at the commencement of the fieldwork	Assessment team, Senior government officials		
			4.2 Assessment launch and workshop	The launch informs stakeholders including government officials, members of the oversight team, development partners, and civil society organizations/representatives of the purpose, scope and assessment methodology and relevant features of the PEFA framework	Assessment team, Government officials, development partners		PEFA Secretariat 'model' training workshop material included in PEFA Handbook Volume I: PEFA Assessment
FIELDWORK				A formal launch provides the opportunity to explain PEFA and how the assessment will be performed. It is important that people responsible for providing data and others involved in the assessment know what is required and why Length of training can vary			Process
	5	Data collection and analysis	5.1 In- country data collection	Data collection begins in Step 3, and continues with the incountry field work Assessors should ensure	Assessment manager, assessment team		PEFA Handbook Volume II – The PEFA
				there is sufficient data to address all aspects of scoring requirements, calculations and required data tables			Assessment Fieldguide specifies data requirement, calculations
				Data will be captured from documents and interviews with key stakeholders including members of the oversight team, other government officials, development partners and civil society organizations/ representatives			and data sources.

		Steps	Key Tasks	Main Issues	Responsibility	Indicative Timeline	PEFA Secretariat Support
			5.2 Data analysis and initial scoring of indicators	As data is collected assessors begin the process of analyzing data and, based on this evidence, scoring of indicators and dimensions			PEFA Handbook Volume II – The PEFA Assessment
				It is also important to validate, and cross-reference information received			Fieldguide includes additional definitions, interpretation and measure- ment guidance
			5.3 Field mission exit presentation: initial findings and data gaps	Sometimes the assessment team makes a presentation to the oversight team and senior government officials and development partners at the conclusion of the field work to:	Assessment team, oversight team, Senior government officials		PEFA Handbook Volume I: PEFA Assessment Process includes draft outline of a
				<ul> <li>Present initial scores and findings</li> <li>Identify any outstanding data requirements</li> </ul>			PEFA field work exit presentation.
EPORT	6	Draft assessment report preparation	6.1 Prepare initial draft PEFA report	data requirements  Following the field work, the assessment team commences preparation of the draft PEFA report and scores for dimensions and indicators, including the narrative content contained in Chapters 3 and 4	Assessment team	F+2	PEFA Handbook Volume III: Preparing the PEFA Report sets out the detailed structure of the PEFA report, guidelines and report template.
PEFA RE				The data analysis is combined into a draft report, using the prescribed PEFA format outlined in the PEFA 2016 Framework document and the PEFA Handbook. More detailed analysis of the implications of results for pillars, high level outcomes and internal control elements usually takes place after basic scoring and narrative explanations are well advanced			

	Steps	Key Tasks	Main Issues	Responsibility	Indicative Timeline	PEFA Secretariat Support
7	Review, validation, and refinement	7.1 Submit draft report for peer review	The draft PEFA report is shared with at least four peer reviewers for comments  Reviewers should include representatives of the government assessed, the PEFA Secretariat and at least two PFM independent institutions  At least 15 business days should be allowed for peer reviewers to provide comments	Assessment manager, Peer reviewers (including government and PEFA secretariat)	F+2	PEFA Handbook Volume I: The PEFA Assessment Process includes a peer-review standard checklist.
		7.2 Response to peer review and comments matrix	Draft report is refined in response to comments and a separate matrix of peer review comments and assessment team response is prepared  Following the initial review some assessments have a "validation" workshop at this point where the government and other stakeholders provide comments to the draft report	Peer reviewers	F+3	PEFA Handbook Volume I: The PEFA Assessment Process includes a template for a peer review comments matrix.
		7.3 Revised draft submitted to peer reviewers for follow- up review	Submit revised draft assessment report and separate matrix of comments to peer-reviewers  Allow at least ten business days for a follow-up review			
8	Final report and publication	8.1 Presentation of final draft PEFA report to Government	Once the refinements have been made to the draft report, the latter is finalized and provided to the government for acceptance  A briefing is usually arranged with the oversight team, senior government officials and development partners  This may involve a workshop	Assessment manager, assessment team, Government, development partners	F+4	PEFA Handbook Volume III: Preparing the PEFA Report which includes template and guidelines.
		8.2 Submission of final report to PEFA Secretariat (PEFA Check)	for a wider audience  Assessment manager initiates request for the PEFA check  Subject to meeting requirements the PEFA Secretariat issues the PEFA Check	PEFA Secretariat	F+4	PEFA Handbook Volume I: The PEFA Assessment Process, sets out the PEFA Check guidelines

		Steps	Key Tasks	Main Issues	Responsibility	Indicative Timeline	PEFA Secretariat Support
			8.3 Government approval of final PEFA report	Government approves final report	Government	F+4	
			8.4 Publication of the final PEFA report	Acceptance of the final report is usually followed by public release and often a dissemination event involving interested organizations and officials	Government, PEFA Secretariat, development partners (where relevant)	F+4	PEFA Secretariat uploads the PEFA report on its website following
				If authorized by the government, the PEFA Secretariat publishes the report on its website			government approval to publish.
				• Authorization can be done by an e- mail			
				The final report is usually published on a government website and on the PEFA website in quick succession			
	9	Reform dialogue	9.1 Identify key issues for the reform dialogue	Identify the key strengths and weaknesses.  Determine further analysis required including nontechnical factors.	Government with support of development partners	Country specific	PEFA Handbook Volume I – The PEFA Assessment Process
CTION			9.2 Managing the dialogue	The dialogue may be facilitated by the oversight team  The dialogue should involve consultations with senior government officials, development partners and other key stakeholders	Government and/ or with support of development partners		
Σ				The dialogue should:			
PFM REFORM ACT				discuss the PEFA report findings as well as other relevant information including other diagnostics and current reform initiatives, and			
				discuss the need for reform initiatives to address PFM weaknesses, including a comprehensive and integrated strategy and reform program, and how such a reform program agenda could be financed and implemented			

	Steps	Key Tasks	Main Issues	Responsibility	Indicative Timeline	PEFA Secretariat Support
		9.3 Reform design, planning and implementa- tion	Based on the dialogue, the government, with support of development partners, will design and prioritize reform initiatives, including where appropriate the development of a reform strategy or action plan. (Further guidance is provided in Volume IV of the PEFA Handbook: Using PEFA to support PFM reform.)	Government with support of development partners		PEFA Handbook Volume I – The PEFA Assessment Process
		9.4 Review and approval of reform plans and	Following consideration and any amendments, the government should approve the PFM reform action plan.	Government with support of development partners		
		initiatives	At this time the government should also identify its priorities as well as a mechanism for monitoring implementation (see Step 10)			
1	Monitoring and follow- up	10.1 Monitor PFM reform progress over time using PEFA	The government (through the MoF or other central agency) can use PEFA indicators and dimensions to measure PFM reform progress over time	Government - MOF	Country specific	PEFA Handbook PEFA Website
			The government should appoint someone to be responsible for monitoring implementation of the action plan and reporting back			
		10.2 Review and refine actions	Regular reports should be prepared by those responsible for implementing reforms (in accordance with the action plan).	Reform plan action officers;		
			These should include preparation of regular updates (e.g. quarterly or half- yearly) for the government.			
			Develop proposed follow-up activities including subsequent PEFA assessments			

# **ANNEX 1.2. PEFA CHECK GUIDELINES**

### PEFA CHECK: QUALITY ENDORSEMENT OF THE PEFA **ASSESSMENT PROCESS**

#### WHAT IT IS

PEFA Check is a mechanism for confirming that the processes used in planning and implementing a PEFA assessment and preparing a PEFA report comply with the PEFA 2016 methodology and other guidance

issued by the PEFA secretariat. The objective is to increase users' confidence in the findings of a PEFA assessment and provide a level of quality assurance that the assessment provides reliable information on public financial management (PFM) performance.

PEFA Check quality assurance requirements need to be considered early in the PEFA planning process when preparing the concept note or terms of reference, as outlined in the PEFA Assessment Handbook Volume I: The PEFA Assessment Process (available at the PEFA website, pefa.org).

PEFA Check verifies that good practices in planning and implementing an assessment have been followed. PEFA Check also verifies that the PEFA report fully complies with the PEFA methodology by (i) presenting sufficient evidence to support the assessment and its findings, and (ii) providing an accurate reflection of the status of public financial management systems and institutions of the government subject to the assessment as measured through the indicator scores and narrative assessment.

To qualify for a *PEFA Check*, the PEFA assessment process and PEFA report must adhere to the six formal criteria that reflect the quality assurance practices endorsed by the PEFA partners as set out in Box 1.

The PEFA Check quality endorsement is performed by the PEFA secretariat to determine, based on the

evidence provided by the assessment team, whether the six prescribed criteria in Box 1 were met during the assessment.

The PEFA assessment manager will prepare a PEFA assessment quality statement at an early stage of the PEFA assessment, which may be incorporated into the concept note. The PEFA assessment quality statement describes in detail the roles and responsibilities of stakeholders involved in quality assurance for the PEFA assessment. A template for the PEFA assessment quality statement can be found at https://pefa.org/pefa-assessment-templates.

The PEFA secretariat staff responsible for providing peer review and determination of PEFA Check eligibility must not be involved in performing or managing the relevant PEFA assessment.

The review by the PEFA secretariat will cover the compliance with the PEFA methodology and report requirements but not the quality of the data available to the assessment team.

The PEFA secretariat expects that the assessment team and other peer reviewers will complement its observations to strengthen the quality and usefulness of the PEFA report in providing an accurate and reliable assessment of PFM performance. For this reason, it is essential that all peer reviewers consulted during the concept note and the report stages commit to provide comments (or acknowledge "no comments").

Peer reviewer comments, including from the PEFA secretariat, must be considered by the assessment team and a detailed matrix of comments and responses to comments must explain how each comment has been addressed in the revised draft report. The matrix of comments must be attached

#### **Box 1: PEFA CHECK criteria**

- 1. The draft concept note is submitted for peer review before the in- country assessment field work starts. The draft concept note/ToR is submitted to reviewers representing at least four PFM institutions. The peer reviewers should include the government assessed and the PEFA Secretariat and at least two other independent institutions from within or outside the country, such as development partners, PFM related NGOs, civil society groups or other governments.
- 2. A final version of the concept note is shared with all peer reviewers
- 3. The complete draft PEFA report is submitted to all peer reviewers for review. The peer reviewers should include the government assessed and the PEFA Secretariat and at least two other independent institutions from within or outside the country, such as development partners, PFM related NGOs, civil society groups or other governments. Peer reviewers are expected to provide comments or acknowledge "no comment" if they consider no changes are needed.
- 4. A revised draft PEFA report is prepared by the assessment team attaching a matrix with peer reviewers' comments and assessment team responses. The PEFA Secretariat carries out a follow-up review which evaluates whether its comments have been addressed.
- 5. The final report is reviewed by the PEFA secretariat to ensure that the compliance indices for dimensions and indicators and the report coverage index are both higher than 85 percent. If any of the indices scores is below 85 percent, the PEFA secretariat will inform the assessment manager and highlight areas where compliance or coverage can be improved to meet or exceed 85 percent.
- 6. The assessment management and quality assurance arrangements are described in the PEFA report.

to the revised draft report and be provided to all reviewers. The matrix of comments need not be included in the published report.

The PEFA secretariat will only endorse a report with the *PEFA Check* when the final PEFA report reaches a predetermined level of compliance with the PEFA methodology and other endorsement conditions described above, have been met. This level of compliance is reflected by the combination of (i) the coverage rating of the report1, (ii) the compliance index at the dimension level and (iii) the compliance index at the indicator level3. All three indices are set to 85%.

Through the *PEFA Check*, the Secretariat verifies that the quality assurance arrangements surrounding

assessments have included adequate peer-review processes that provided for participation by governments and PFM institutions, thus leading to more robust PEFA reports. It also ensures that a satisfactory level of compliance with PEFA guidance has been achieved.

Chapter 1 of the PEFA report is expected to identify the scope, methodology, and process of PEFA assessments. The PEFA 2016 Framework document4 recommends that assessors include a summary of the quality assurance arrangements used when compiling an assessment in Chapter 1 of the PEFA report. Inclusion of this summary is one of the six criteria of *PEFA Check* (as explained above).

If all six criteria in Box 1 are fulfilled the assessment manager can request the PEFA Secretariat to issue the PEFA CHECK **endorsement.** The procedure is as follows:

- The assessment manager submits the final report to the PEFA Secretariat and requests the PEFA CHECK endorsement;
- The PEFA Secretariat verifies and confirms that the assessment process fulfilled the requirements for a PEFA CHECK, i.e. complied with all 6 criteria:
- The PEFA Secretariat issues the **endorsement** with the PEFA CHECK logo, sends it to the assessment manager and registers the endorsement in the PEFA CHECK data base;
- The assessment manager includes the PEFA CHECK endorsement in the final report, either before the Executive Summary or as an Annex.

If any of the six criteria for PEFA CHECK are not fulfilled, the PEFA Secretariat will not issue an endorsement. This does not mean that a PEFA assessment did not follow a quality assurance process. It simply means that the recommended process or PEFA report compliance with the PEFA methodology, required for PEFA CHECK, was not fully complied with. Managers of assessments that do not qualify for PEFA CHECK are encouraged to contact the PEFA Secretariat to discuss the implications of PEFA CHECK endorsement being refused and the options available to them regarding quality assurance.

#### **POINTS TO NOTE:**

- "Lead agency" means a partner government, a development partner, or any other party
- commissioning a PFM assessment based on the PEFA methodology.
- The reasons for deviating from the criteria should be explained in the assessment report. Any issues or concerns should be discussed with the PEFA Secretariat early in the planning phase.

- The lead agency may be included as a peerreview provided that the person providing the review is not directly involved in assessment. An independent, individual expert may fulfill the role of such institution. If the assessment is conducted by the government, peer reviewers from within the entities involved in the assessment are acceptable provided that they do not have a conflict of interest.
- The quality endorsement mechanism although not mandatory, is a mechanism that the PEFA Secretariat applies systematically to all reports submitted for review. It is the assessment manager's responsibility to request the PEFA CHECK endorsement. It is not the responsibility of the PEFA Secretariat to determine whether a PEFA CHECK should be requested, but the Secretariat will endeavor to suggest to assessment managers that the PEFA CHECK be requested in all instances where it considers that the criteria may be met.
- The PEFA CHECK applies to all types and models of PEFA assessments, i.e. CG or SNG assessments and/or baseline assessments and successive assessments.
- A lead agency may choose not to display the PEFA endorsement in the report. Irrespective of whether it is decided to display the endorsement or not, the PEFA Secretariat will still mark the reports which qualify for PEFA CHECK as "endorsed" in its data base.
- Assessment managers are responsible for following good practices in the process of planning and implementing an assessment and the oversight team should monitor to ensure that they are followed.
- The PEFA Secretariat will review reports that do not meet the criteria if invited to do so and will provide advice, on request, regarding how to conduct and report on process quality

# ANNEX 1.3. GUIDANCE ON THE PREPARATION OF A PEFA ASSESSMENT CONCEPT NOTE OR TERMS OF REFERENCE

Experience gained from hundreds of PEFA assessments demonstrates the importance and the contribution of a clear and comprehensive concept note to the quality of PEFA reports.

# INSTRUCTIONS FOR THE PREPARATION OF A PEFA ASSESSMENT CONCEPT NOTE OR TERMS OF REFERENCE

The content of the concept note or terms of reference should be adapted as necessary to the needs of national government, subnational government (SNG) or assessment sponsors.

Links to the Word templates of the concept note for national and subnational government assessments available at the PEFA website are provided below

- 1. *CN for national assessments*:
- $\bullet \quad https://pefa.org/sites/default/files/CN\%20Template\%20UPDATED\%2017\_01\_25.docx$
- 2. CN for SNG assessments:
- https://pefa.org/sites/default/files/CN%20Template%20SNGs%2017\_03\_30.docx

The template for SNG is also adapted to both the assessment of a set of subnational governments and assessments of a sole subnational government

### PEFA ASSESSMENT CONCEPT NOTE

## 1. Background and context

(Recommended length: no more than 500 words, plus table 1)

Under the subheadings below, describe the economic, fiscal, and political context for the PEFA assessment. Include information about population size, average income per capita, and other key characteristics of the nation or subnational entity.

For SNG assessments include the characteristics of the subnational government(s) and the country to which it (they) belong. In case of a set of assessments, explain the rationale for sampling the subnational governments and the criteria on the basis of which the subnational government (s) has/have been selected.

NOTE: For SNG assessments there should be an additional sub-section regarding Presentation of the assessed SNG(s) and explanation of the selection criteria to briefly explain and describe the sample of subnational governments that are to be assessed. The sub-section includes a table with the names of the subnational governments, their respective populations and the tier of government they belong to. In the table or in the narrative, include all information and criteria which were used to select the subnational governments (e.g., economy, geographical situation, rural or urban, administrative status, political representation). If the assessment relates to a single SNG, this section should provide all information mentioned above to briefly present the background and context of the selected SNG.

#### 1.1 ECONOMIC PERFORMANCE

Briefly describe recent economic performance. Highlight the most important economic sectors and any recent events that have impacted on their performance (e.g., natural disasters, external economic shocks).

For SNG briefly describe the most important economic characteristics and sectors for the assessed subnational government(s).

#### 1.2 FISCAL MANAGEMENT

Briefly describe recent fiscal performance—including fiscal deficit and debt—and identify recent fiscal initiatives.

Complete table 1 for country fiscal data in the last two completed fiscal years (FY T refers to the last full fiscal year and FY T-1 refers to the year before FY T).

For SNG briefly describe the importance of the subnational government sector in the country's public revenue and expenditure and identify recent fiscal initiatives in terms of allocating revenue or expenditure to the subnational sector. For a sample of SNG assessments describe the fiscal performance for each of the SNGs included in the sample and describe if the subnational government(s) is/are authorized or not to borrow or issue guarantees. Table 1 should be completed for each of the assessed SNGs' fiscal data in the last two completed fiscal years.

Table 1. <Country> aggregate fiscal data, <T-1> to <T>

FY T-1	FYT
	FY T-1

For SNG, an additional table will require data on revenue and expenditure (see template in Word file at pefa.org)

#### 1.3 GOVERNANCE AND INSTITUTIONS

Briefly describe the main characteristics of the political system, including key institutions and how they are structured: the existence of a constitution and when it was established; the overall political structure (confederation, federation, unitary state, etc.); features of the legislature, and how legislators gain seats (e.g., by direct/indirect election, by executive appointment); the existence and powers of state audits; the basis of government and its main powers and authority; and the relationship of the executive to the judiciary.

The concept note for SNG should provide information about the decentralization system, i.e., to briefly describe the main characteristics of the decentralization system and intergovernmental fiscal relations in the country: the overall political structure (e.g., confederation, federation, unitary state.); number and names of subnational government tiers. Briefly list the main functional responsibilities (e.g., primary education, health, water sanitation, street lighting) which are devolved and delegated to the subnational governments or shared with a higher level of government. List the functions (e.g., revenue collection, payment, procurement, investment) that are performed by the SNG, those that are performed by CG and those for which responsibility is shared. Provide information on fiscal autonomy, right to borrow, restriction of deficit, and autonomy to hire staff.

# 2. History of public financial management (PFM) reform (Recommended length: no more than 500 words.)

Under the subheadings below, outline the recent history of PFM reform, including all previous PEFA assessments, other PFM diagnostics, PFM reform initiatives and what they have achieved to date, international cooperation activities, and PFM reform monitoring and evaluation arrangements.

#### 2.1 PREVIOUS PEFA ASSESSMENT(S) AND OTHER PFM DIAGNOSTICS

Briefly describe the timing and scope of any previous PEFA assessment(s) and other PFM diagnostics, and summarize their main findings. For example, which years did the assessments cover, and what were the main strengths and weaknesses they identified?

The SNG concept note should make reference to any PEFA at national and subnational level and PFM diagnostics relative to fiscal decentralization and PFM and summarize their findings.

#### 2.2 PFM REFORM INITIATIVES

Briefly describe the history of PFM reform and its current status (e.g., PFM action plans), identifying the main areas of emphasis (e.g., tax administration, cash management, procurement). Include information on recent and ongoing activities, and the monitoring arrangements of the government and development partners. Identify the nature of any international cooperation and support initiatives (e.g., from the International Monetary Fund, IMF), such as those involving budget support, technical assistance and sector support.

For SNG, the concept note is required to briefly describe the history of fiscal decentralization and local PFM reforms.

### 3. Purpose, scope, and coverage of the assessment (Recommended length: no more than 500 words, plus table 2.)

Under the subheadings below, explain the reasons for the assessment and how it relates to the PFM and public sector reform agenda of the national or subnational government.

For SNG, explain how it relates to the PFM and public sector reform agenda of the subnational government(s) or at a national level regarding fiscal decentralization.

#### 3.1 PURPOSE

Briefly state the purpose of the assessment, within the context described above. Describe how results will be used to inform dialogue on PFM, and the development and implementation of PFM reform initiatives going forward.

For SNG, description of how results will be used:

At the subnational level for the development and implementation of PFM reform initiatives, and/or

At the national level, to inform dialogue on fiscal decentralization and national PFM related to SNGs.

#### 3.2 SCOPE AND COVERAGE

Specify which part of the public sector will be covered by the assessment. Typically, this will be the central government (budgetary and extra-budgetary units), except where PEFA indicators specifically refer to a smaller or wider range, such as the budgetary units of the central government or government at all levels.

For subnational government assessments, the official name of the jurisdiction covered is required.

Complete table 2 with details on the units within the scope of the assessment. Include up to 10 main budgetary units such as ministries, departments, or agencies. In addition, the main extrabudgetary units or groups and public corporations should be included where they constitute a significant share of the government expenditure covered by the assessment.

#### 3.3 TIME PERIOD FOR ASSESSING PERFORMANCE

The concept note should explain the time periods for the assessment and state the proposed cut-off date for data measurement.

In case of a set of SNG assessments, time periods and cut-off dates might vary amongst SNGs according to the starting date of the respective assessments.

The cut-off date is the last date for which data included in the assessment was considered. This is crucial for identifying the "last completed fiscal year" referred to in many dimensions and the critical date for consideration of circumstances applying "at the time of the assessment", which is relevant to other dimensions.

Table 2. Main units of government to be covered by the assessment

Budgetary units (such as ministries, departments, or agencies)	Extrabudgetary units	Public corporations*
Example:	Example:	Example:
Office of the President	Health authority	Water corporation
Office of the Prime Minister	Civil aviation authority	Ports authority
Ministry of Finance	Universities	Electricity corporation
Ministry of Education	Technical colleges	Investment bank
Ministry of Health	Tourist board	
	Social insurance fund	

<sup>\*</sup> Only include institutional units within the scope of the assessment. For assessments of subnational governments, such units would be only those owned and controlled at the subnational level.

For SNG assessments it should read Office of the Mayor, Directorate of Finance, Directorate of Education, etc (see template in Word file for SNG concept note).

# 4. Managing the PEFA assessment (Recommended length: no more than 500 words, plus tables.)

Under the subheadings below, describe the stakeholders and the extent of their involvement in overseeing the assessment. Include information on team composition, with as much detail as available on names, positions, and respective organizations' areas of expertise. Also include information on the estimated budget.

#### 4.1 MANAGEMENT AND OVERSIGHT

List the stakeholders involved in the management and oversight of the assessment, and identify their roles.

For SNG identify the entity or group of entities which funds the assessment (e.g. development partner, central government, subnational government).

Stakeholders will include:

- The agency leading the assessment, and its team members
- Involvement of government in the assessment
- Development partners and their representatives or agents Complete table 3 for the management and oversight team.

FOR SNG stakeholders will also include: Representative(s) of the SNG(s), Representative(s) of central government (ministry of finance, ministry of local affairs) as it may be the case

Identify other stakeholders involved in management and oversight, such as the supreme audit institution, legislature, anticorruption agency, independent procurement agency, chamber of commerce, and civil society organizations/representatives.

In case of a set of SNGs, specify whether there is one sole oversight team for all the assessments or if its composition is adapted to each assessed SNG.

Complete the table management and oversight team.

Table 3. Management and oversight team

Organization name	Team member details
Government representative 1 (chair)	Name and position of representative
Government representative 2	Name and position of representative
Development partner 1	Name and position of representative
Development partner 2, etc.	Name and position of representative
Other	Name and position

A table with adjusted language to SNG is available in the Word template of concept note for SNGs assessments.

#### 4.2 Assessment team: composition and inputs

Describe the staff and consultants proposed for the assessment team, i.e. the team that will be performing the assessment, as well as the relevant areas of expertise required, including technical skills, languages, and local knowledge. Explain how the assessment team will be managed, and its relationship to the assessment management and oversight team.

Complete table 4, which summarizes inputs from the assessment team.

In the case of a set of SNG assessments provide that description for each of the assessment teams (i.e., the teams that will be performing the assessment) and also, explain the arrangement that ensure consistency among assessments.

Table 4. Assessment team's input to the PEFA assessment

Team member	Organization	Area of expertise	Preparatory work (no. of days)	Field work (no. of days)	Post-field work (no. of days)
Team leader: Name (where known)	Example: Consultants Ltd.	Example: Fiscal strategy and budgeting	Example:10	Example: 25	Example: 30
Expert 1: Name (where known)	Pefalia Revenue Administration	Revenue management	3	3	3
Expert 2: Name (where known)	Pefalia Ministry of Finance	Expenditure management and reporting	5	20	10
Expert 3: Name (where known)	Consultants Ltd.	Public sector audit and financial control	3	5	5

#### 4.3 Resources

Specify the budget and funding arrangements. Information will include the number of assessors; person-days; and costs of travel and related expenses, translation and interpretation, and printing and copying, etc. Expenses may be separated by source of funds or participating entity.

Complete table 5 with detailed information on the estimated resources by category. If the terms of reference are being prepared as the basis of a request for proposal (RFP) for contract assessors, this table may be circulated to appropriate stakeholders as a separate document.

For SNG, if information is available, provide a breakdown of the budget among the SNGs that are assessed and the crosscutting tasks.

Table 5. Resources required for PEFA assessment

Budget item	Resources required
Assessment team	
Consultant fees (#consultants x #days)	\$
Staff costs (#staff x #days)	\$
Travel costs (#days, #trips)	\$
Accommodation (#days)	\$
Per diem (#days)	\$
Training facilities hire (#days)	\$
Catering (people x unit price)	\$
Other incidental costs (translation, photocopying etc.)	\$
	Total \$

# 5. Approach and methodology (Recommended length: no more than 1,000 words, plus table.)

Under the subheadings below, summarize how the assessment will be performed, including the methodology to be applied, main references and sources of information, deliverables and time frame, report structure, quality assurance arrangements, and consultation, reporting and next steps.

#### 5.1 METHODOLOGY AND INFORMATION REQUIREMENTS

#### Methodology

State that the assessment will apply the PEFA 2016 methodology. Briefly describe whether all indicators and dimensions of PEFA 2016 are to be used, and if not, explain why.

For example, an indicator may not be relevant where there are no intergovernmental transfers. If the indicator is not used because it would duplicate related work using other diagnostic tools, this section should explain how the findings from other work will be reflected in the PEFA analysis and report. This section should also indicate when additional indicators are used, such as HLG-1 for transfers to subnational government, or drill-down or add-on indicators (complementing the information on purpose, scope and coverage in section 3).

Describe any arrangements to coordinate the assessment with any other related PFM work or development partner operations.

This subsection should refer to the PEFA 2016 guidance documents relevant to the assessment, which are available from the PEFA website: pefa.org. The methodology for any additional indicators or analysis to be undertaken as part of the assessment should also be referenced.

For SNG this subsection should refer to the Supplementary guidance for assessing subnational governments.

#### Data collection

Identify any key references for the assessment (such as previous PEFA reports) or other studies by development partners (such as World Bank public expenditure reviews, IMF fiscal transparency evaluations, Article IV or other analytical reports, donor assessments, government evaluations, and research studies). The main sources of information within the country should be identified, such as the ministry of finance, revenue administration, supreme audit institution, ministry for economic affairs, office of the president, selected line ministries, chambers of commerce, and taxpayers' associations.

#### For SNG refer to the template for concept note for SNGs

Describe the approach to data collection, such as the preparation of the team and counterparts, anticipated data requests, awareness-raising and training workshops, and the nature and extent of in- country data collection (e.g., expected meetings required, accessibility of nonpublic data, and coordination with government officials). Any known challenges or information gaps should be highlighted, and the approach to resolving these challenges should be outlined.

#### Main deliverables

Complete table 6 setting out the details of all major activities, deliverables and key dates. It should identify the key stages, what needs to be completed or delivered, and the expected date for commencement and completion.

In case of an assessment of a set of SNGs, expected date for commencement and completion should be provided for both the assessment as a whole and for each of the SNG assessments.

The deliverables should include as a minimum (i) a a draft concept note/ToR and final concept note/ToR which takes into consideration comments on the draft concept note/ToR and (ii) a draft report and a final report which takes into consideration comments on the draft report.

Other deliverables as determined by the government and other stakeholders, such as an inception report, training and workshop materials, presentations, templates and data sets should be included together with a timetable.

#### Successive assessments

If this is a successive assessment, explain the arrangements for tracking progress from previous assessments.

If progress will not be tracked from the previous assessment, briefly explain why. The concept note/ToR should describe the approach to data collection, such as preparation for the team and counterparts, anticipated data requests, awareness-raising and training workshops, the nature and extent of in-country data collection such as expected meetings required, accessibility of nonpublic data, and coordination with government officials. Any known challenges or information gaps should be highlighted and the approach to resolving the challenges should be outlined.

Table 6. PEFA assessment implementation schedule

Task	Deliverable	Date(s)
Preparatory work		
Establishment of the stakeholder oversight team	Team confirmation	Insert date(s)
Finalization of the concept note/ terms of reference	Concept note	Insert date(s)
Coordination with governments and stakeholders (including meeting and workshop schedule)	Agreed work schedule	Insert date(s)
Initial data request	Data request issued to responsible units	Insert date(s)
Workshop preparation	Workshop materials in required language(s)	Insert date(s)
Field work		
PEFA methodology workshop	Workshop delivery	Insert date(s)
Data collection and interviews	All necessary data obtained	Insert date(s)
Preparation of draft report by assessment team	Draft report	Insert date(s)
Presentation of draft report and initial findings to authorities	Presentation initial findings	Insert date(s)
Post-field work		
Review of comments and further drafting of report	Comments recorded and considered, draft revised	Insert date(s)
Presentation of final report to authorities	Final report	Insert date(s)
Publication of final report	Publication	Insert date(s)
Planned post-PEFA assessment ac	tivity (not part of the scope of the co	ncept note/terms of reference)
PFM reform dialogue based on PEFA assessment findings	Briefing on the relevance of PEFA to government policy priorities	Insert date(s)
Development of a PFM action plan or reform program	PFM action plan	Insert date(s)

#### 5.2 STRUCTURE OF THE PEFA REPORT

Describe the proposed structure and format of the PEFA report, including annexes. Indicate whether the report follows the approved format set out in the PEFA 2016 framework document and highlight any additional content or other adjustments.

For SNG Please refer to the note available on the PEFA website: https://pefa.org/sites/default/files/SNG%20PEFA%20 guide%20revised%2016-03-10%20edited\_2.pdf

Specify who will be the principal recipient of the final report, noting that the government will be the owner of the final product.

Note whether the report will be published and, if not, an explanation of why not. Arrangements for publication and dissemination of the report should also be included here.

#### **5.3 QUALITY ASSURANCE**

Describe the proposed approach for disseminating and reviewing the quality of the draft concept note/ToRs and draft and final PEFA reports.

Summarize the process being followed to attain the PEFA check including proposed reviewers and indicative timeline.

In case of an assessment of a set of subnational governments, the PEFA check is provided for each assessment.

Note: For the PEFA Check a minimum of four reviewers from different organizations is required. One of the reviewers must be the government and one reviewer must be the PEFA Secretariat. Other reviewers may include other stakeholders including development partners and civil society organizations/representatives.

An additional sub-section will be required for SNG concept note (see template concept note for SNGs – Consolidated reports (in case of an assessment of a set of SNGs) which explains if it is envisaged to prepare a consolidated report. It is required to explain the proposed approach to consolidation of the findings of individual reports and to describe arrangements for peer review and publication of the report.

Note: The consolidated report is not mandatory. It is not part of the QA arrangement.

#### 5.4 PEFA ASSESSMENT FINDINGS AND PFM REFORM

Describe arrangements for discussion of the findings and policy implications of the draft and final reports within government.

Explain the proposed process for linking the findings with a PFM reform dialogue to address policy development, prioritization and monitoring.

*Identify the main stakeholders for such a dialogue.* 

# Annex 1.4. Initial data request letter and data template

Dear (Permanent Secretary, Ministry of Finance<sup>1</sup>)

**UPCOMING PEFA ASSESSMENT IN (Specify country)** 

Following the Government's approval of a Concept Note/ToR to undertake a Public Expenditure and Financial Accountability (PEFA) Assessment, an assessment team has now been established and has commenced preparations and preliminary analytical work.

The assessment team is, subject to agreement, planning a field mission to (insert name of country) on (insert dates) to launch the PEFA assessment and meet with government officials and other stakeholders.

As you know, a PEFA assessment uses an evidence-based methodology for scoring a range of performance indicators. In order for the assessment team to make best use of its time in country we are also seeking your assistance in providing as much data as possible prior to the visit. A check list of data and data sources for each performance indicator and dimension, based on the PEFA 2016 framework document and *fieldguide*, is provided at Attachment 1.

Access to this data prior to the country visit will enable significant preliminary analytical work to be undertaken by the assessment team prior to the field work and will expedite the completion of the assessment. It will also provide more time for the assessment team to follow up, verify and corroborate evidence during the visit.

We thank you for your assistance and look forward to working with you on this important project.

Yours sincerely

Assessment Manager or Assessment Team Leader

<sup>1</sup> Or other senior official who is acting as the liaison officer or focal point within government for the PEFA assessment.

# **Attachment 1**

PEFA Assessment: Data required and sources			
PEFA 2016 Performance Indicator	Data required	Data sources	Data Provided (Y/N)
Pillar I. Budget reli	ability		
PI-1: Aggregate exp	penditure out-turn		
1.1 Aggregate expenditure outturn	The aggregate expenditure outturn and the approved aggregate budget expenditure for each of the last three completed fiscal years	<ul> <li>Annual budget law/ documentation /estimates approved by the legislature;</li> </ul>	
		<ul> <li>Annual budget execution report or Comparative Statement of Budgetand Actual Results.</li> </ul>	
PI-2: Expenditure of	composition out-turn		
2.1 Expenditure composition outturn by function	The expenditure composition of the end-of- year outturn and of the originally approved budget for each of the main functional	<ul> <li>Annual budget law/ documentation /estimates approved by the legislature</li> </ul>	
	classifications or for each of the 20 largest budget heads in the administrative classification	Annual budget execution report or annual financial statements	
	Should the number of main budget heads exceed 20, the composition variance should be assessed against the largest heads that together make up 75% of the budget (a minimum of 20 heads if an administrative classification), with the residual heads (excluding contingency items) aggregated into one line.		
	Data are needed for each of the last three completed fiscal years.		
2.2 Expenditure composition outturn by economic type	The expenditure composition of the end-of- year outturn and of the originally approved budget for each of the main economic classifications for each of the last three	<ul> <li>Annual budget law/ documentation /estimates approved by the legislature</li> <li>Annual budget execution report</li> </ul>	
	completed fiscal years	or annual financial statements	
2.3 Expenditure from contingency reserves	The actual expenditure charged to a contingency heading (either as a separate vote, or as a sub-vote under the MoF, with a clearly marked title such as 'contingency reserves') for each of the last three completed fiscal years.	<ul> <li>Annual budget law/ documentation/estimates approved by the legislature</li> <li>Annual budget execution report or audited annual financial statements</li> </ul>	

	PEFA Assessment: Data requi	red and sources	
PEFA 2016 Performance Indicator	Data required	Data sources Data Provide (Y/N)	ded
PI-3: Revenue out	-turn		
3.1 Aggregate revenue outturn	The actual end-of-year revenue and the originally budgeted revenue, for each of the last three completed fiscal years	Annual budget law/ documentation/estimates approved by the legislature	
		<ul> <li>Annual budget execution report or audited annual financial statements</li> </ul>	
		<ul> <li>Information on revenue outturn for the most recent completed fiscal year may also be presented in the budget estimates document</li> </ul>	
		The budget originally approved by the legislature on which budgetary units base their annual expenditure plans at the commencement of the fiscal year.	
		(The above information should be available from the MoF. Info on the main sources of revenue may also be available from the revenue authorities, although they may not be responsible for some sources of revenue about which data are required.)	be
3.2 Revenue composition outturn		<ul> <li>Annual budget law/ documentation/estimates approved by the legislature</li> </ul>	
		<ul> <li>Annual budget execution report or audited annual financial statements</li> </ul>	
		<ul> <li>Information on revenue outturn for the most recent completed fiscal year may also be presented in the budget estimates document</li> </ul>	

	PEFA Assessment: Data requi	red and sources	
PEFA 2016 Performance Indicator	Data required	Data sources	Data Provided (Y/N)
Pillar II: Transpar	ency of public finances		
PI-4 Budget class	ification		
4.1 Budget classification	of classifications applied and evidence that the classification is actually used in the	<ul> <li>Relevant legislation and regulations identifying the application of the classification</li> <li>Annual budget document provided by the MoF for the last</li> </ul>	
	GFS system, information on bridging methodologies and examples of statistics produced using the bridging methodologies should be requested, if such conversions are made.	<ul> <li>completed fiscal year</li> <li>Copy of the chart of accounts used for the last completed fiscal year</li> </ul>	
PI-5 Budget docu	mentation		
5.1 Budget documentation	<ul> <li>Evidence that the 12 data elements listed are included in the annual budget proposal and supporting documentation has been submitted to the legislature for scrutiny and approval</li> <li>If the documents are not provided with the budget proposal, evidence is needed that a) they were provided in advance to the legislature; and b) fulfill the elements provided that all details required for that element are included; so they are sufficientl relevant to support decisions on the budget.</li> </ul>	<ul> <li>Last annual budget proposal submitted to the legislature.</li> <li>Supporting documentation for the budget</li> <li>Additional documentation relating to the budget submitted to the legislature prior to the budget proposal</li> </ul>	
PI-6 Central gove	rnment operations outside financial reports		
6.1 Expenditure outside financial reports	·	Information from the MoF, central bank, Supreme audit institution, and others about government bank accounts that are not managed by the Treasury	
		• Financial records of ministries and extrabudgetary units not reported in central government financial reports (e.g., bookkeeping and/or petty cash records, invoices, bank statements, etc.)	

PEFA Assessment: Data required and sources			
PEFA 2016 Performance Indicator	Data required	Data sources	Data Provided (Y/N)
6.2 Revenue outside financial reports	<ul> <li>Evidence of revenue not recorded in ex-post government financial reports</li> <li>The total of such revenue to be calculated as a percentage of total BCG revenue</li> </ul>	<ul> <li>Information from the MoF, central bank, SAI and others about government bank accounts which are not Treasury managed.</li> <li>Financial records of ministries and extrabudgetary units not reported in central government financial reports (e.g. bookkeeping and/or petty cash records, invoices, bank statements etc.)</li> </ul>	
6.3 Financial reports of extrabudgetary units	<ul> <li>Evidence of the submission of financial reports by extrabudgetary units to central government.</li> <li>Date of submission of financial reports by extrabudgetary units to central government.</li> </ul>	<ul> <li>Annual financial reports of extrabudgetary units</li> <li>Correspondence with central agency regarding financial reports</li> </ul>	
7.1 System for allocating transfers	Horizontal rule-based system or other arrangements for determining the horizontal allocation of transfers to subnational governments for each type of transfer.	<ul> <li>Legislation or rules governing transfers from CG to SNG.</li> <li>Annual budget documents</li> <li>MoF, or specific entity in charge of subnational matters such as Minister of Local Government or Decentralization</li> </ul>	
7.2 Timeliness of information on transfers	<ul> <li>The content of information provided to SNG on their annual transfers (to determine whether it is sufficiently clear and detailed)</li> <li>The date on which subnational government administrators are provided formal information on the transfers from central government</li> <li>The date on which the subnational government administrations must submit their budget proposals for final approval</li> </ul>	<ul> <li>Legislation or rules governing transfers from CG to SNG.</li> <li>Annual budget documents to be obtained from the MoF, or specific entity in charge of subnational matters such as Minister of Local Government or Decentralization</li> </ul>	

PEFA 2016 Performance Indicator	Data required	Data sources	Data Provided (Y/N)
PI-8 Performance i	nformation for service delivery		
8.1 Performance plans for service delivery	Published information on measurable performance indicators of outputs and outcomes for service delivery for each	<ul> <li>Annual budget document and/or supporting budget documentation.</li> </ul>	
	ministry that devotes expenditure to service delivery for the budget year.	<ul> <li>Ministry budget statements and/ or performance plans.</li> </ul>	
		Other documents on ministry service delivery plans containing performance information	
8.2 Performance achieved for service delivery	Published information on actual quantity of outputs produced or delivered, and evidence of measurable progress on outcomes, associated with the programs or services delivered by each ministry for the last	Annual budget document/s and/or supporting budget documentation	
		Ministry budget statements or annual reports	
	<ul> <li>Published information on activities     performed in relation to service delivery that     are undertaken by each ministry for the last     completed fiscal year.</li> </ul>	Other documents on ministry service delivery plans containing performance information	
8.3 Resources	Resources received by the service delivery	Annual budget documents;	
received by service delivery units	units of at least two large ministries.	<ul> <li>Annual financial statements;</li> </ul>	
delivery driits	<ul> <li>Reports compiling information on resources received by source of funding for the relevant ministries.</li> </ul>	<ul> <li>In-year budget execution reports</li> </ul>	
		• Financial reports or statements of donor organizations	
8.4 Performance	For each ministry devoting expenditure on	• Line ministries and departments	
evaluation for service delivery	service delivery, information on the number and coverage of:	Supreme audit institution	
	Evaluation reports	• Internal audit department	
	Performance audit reports	• MoF	
	Functional reviews		
	Internal audit reports		

	PEFA Assessment: Data requir	red and sources	
PEFA 2016 Performance Indicator	Data required	Data sources	Data Provided (Y/N)
PI-9 Public acces	s to fiscal information		
9.1 Public access to fiscal information	<ul> <li>The five basic and four additional data elements listed in the dimension measurement guidance that are available to the public.</li> </ul>	<ul> <li>Listed documents may be accessible from the MoF, Supreme Audit Institution, and procurement authority.</li> </ul>	
	The timeframe compared with the requirements specified in the list of elements.	<ul> <li>Access should be corroborated through availability at government bookshops, official websites, public libraries, notice boards, and public interest groups such as governance NGOs, chamber of commerce, development partners' country offices.</li> </ul>	
Pillar III: Manage	ment of assets and liabilities		
PI-10 Fiscal risk ı	reporting		
10.1 Monitoring of public corporations	Date of submission to supervising government ministry and date of publication of the annual financial statements of each public corporation for the most recent fiscal year completed (including information on whether each one is audited).	A list of public corporations, and data on dates of submission, publication and audit should be compiled by the MoF or SAI	
	<ul> <li>Consolidated fiscal reports of public corporations or whole of government consolidated fiscal reports</li> </ul>		
10.2 Monitoring of subnational governments	<ul> <li>Date of submission to supervising CG ministry and date of publication of the annual financial statements or reports of each subnational government, including whether they are audited.</li> <li>Consolidated fiscal reports of subnational</li> </ul>	<ul> <li>MoF</li> <li>Ministry of Local Government or similar</li> <li>Triangulation with information from selected subnational governments</li> </ul>	
10.3 Contingent	<ul><li>governments and frequency of publication based on the last report published.</li><li>Reports on contingent liabilities by CG and by</li></ul>		
liabilities and	individual CG entities.	statements	
other fiscal risks	<ul> <li>Consolidated report on contingent liabilities and information on the frequency of publication.</li> </ul>	<ul><li>Financial or other reports of budgetary units</li><li>MoF</li></ul>	

	PEFA Assessment: Data requir		
PEFA 2016 Performance Indicator	Data required	Data sources	Data Provided (Y/N)
PI-11 Public inves	stment management		
11.1 Economic analysis of investment proposals	<ul> <li>List of approved/ongoing investment projects with relevant data to identify them as 'major' as per PEFA criteria;</li> <li>National guidelines to conduct economic analysis</li> <li>Economic analysis documentation of approved/ongoing major investment projects</li> <li>Documentation of the economic analyses review process by an agency other than the sponsoring agency</li> <li>Documented publication of economic analyses results</li> </ul>	<ul> <li>Ministry of finance/planning</li> <li>Line ministries and agencies</li> <li>Agency in charge of public investments, if any</li> <li>National guidelines to conduct economic analysis</li> <li>Economic analysis of investment projects</li> <li>Supreme Audit Institution</li> <li>Development partners when there are major investment projects financed by external funds</li> </ul>	
11.2 Investment project selection	<ul> <li>List of approved/ongoing investment projects with relevant data to identify them as 'major' as per PEFA criteria.</li> <li>Documentation of government's central review of major investment projects before inclusion of projects in the budget</li> <li>Documentation on publication and adherence to standard criteria for project selection</li> <li>Details of standard criteria for project selection</li> </ul>	<ul> <li>funds</li> <li>Ministry of finance/planning</li> <li>Line ministries and agencies</li> <li>Agency in charge of public investments, if any</li> <li>Supreme Audit Institution</li> <li>Development partners when there is major investment projects financed by external funds</li> </ul>	
11.3 Investment project costing	<ul> <li>List of approved/ongoing investment projects with relevant data to identify them as 'major' as per PEFA criteria</li> <li>Budget projections for investment projects, supported by a cash flow forecast, financing plan, and maintenance costs over the full life of the investment</li> <li>Medium-term budget data on project implementation (recurrent costs, maintenance costs)</li> </ul>	<ul> <li>Ministry of finance/planning</li> <li>Line ministries and agencies</li> <li>Agency in charge of public investments, if any</li> <li>Legislation on public investment</li> <li>Annual budget documentation</li> <li>Medium-term expenditure framework, if available</li> <li>Supreme Audit Institution</li> <li>Development partners when there are major investment projects financed by external funds</li> </ul>	

PEFA 2016 Performance Indicator	Data required	Data sources	Data Provided (Y/N)
11.4 Investment project monitoring	<ul> <li>List of approved/ongoing investment projects with relevant data to identify them as 'major' as per PEFA criteria</li> <li>A comparison of projections with data on the actual execution of major investment projects at different stages (time, amount spent, physical progress, etc.), published in budget documentation or elsewhere</li> <li>Evidence of the existence of, and compliance with, implementation procedures in the form or audit findings or quality assurance reports</li> </ul>	<ul> <li>Ministry of finance/planning</li> <li>Line ministries and agencies</li> <li>Agency in charge of public investments, if any</li> <li>Guidelines on monitoring public investments</li> <li>Databases</li> <li>Project monitoring reports</li> </ul>	
PI-12 Public asset  12.1 Financial asset monitoring	<ul> <li>Value of financial assets under each class and information on the method(s) of valuation used</li> <li>Published document or set of documents covering the performance of the portfolio of financial assets and information on the frequency of publication</li> </ul>	<ul> <li>Consolidated financial statements, including notes relating to the holdings of financial assets.</li> <li>Asset management agency, if any.</li> <li>Budget and extrabudgetary units holding financial assets</li> <li>MoF, Treasury</li> <li>Internal audit units</li> <li>Supreme audit institution</li> </ul>	
12.2 Nonfinancial asset monitoring	<ul> <li>Register(s) of fixed assets, land and (where relevant) subsoil assets, possibly with information on their usage and age</li> <li>Published document or set of documents related to one or more nonfinancial asset categories above mentioned</li> </ul>	<ul> <li>Asset management agency, if any</li> <li>Budget and extrabudgetary units holding nonfinancial assets</li> <li>MoF</li> <li>Treasury</li> <li>Internal audit units</li> <li>SAI</li> </ul>	

	PEFA Assessment: Data requi	
PEFA 2016 Performance Indicator	Data required	Data sources Data Provided (Y/N)
12.3 Transparency of asset disposal	<ul> <li>Rules and regulations related to transfer or disposal of financial and nonfinancial assets</li> <li>Set of documents submitted to the legislature for information or approval</li> <li>Reports containing details of transfers and disposal of assets</li> </ul>	<ul> <li>Financial reports from various possible sources including:</li> <li>Asset management agency, if any</li> <li>Budget and extrabudgetary units</li> <li>MoF</li> <li>Treasury</li> <li>Internal audit units</li> </ul>
PI-13 Debt manag	ement	Supreme audit institution
13.1 Recording and reporting of debt and guarantees	<ul> <li>Reports to identify how complete and updated the records are and evidence that debt records are reconciled along with information on how frequently.</li> <li>The most recent management and statistical</li> </ul>	<ul> <li>MoF</li> <li>Treasury</li> <li>Debt management office</li> <li>Debt management entities</li> <li>Central bank</li> </ul>
	reports and information on how frequently they are issued.	Line ministries when necessary.
13.2 Approval of debt and guarantees	Primary and secondary legislation for government debt management, including provisions for approving loans; issuing loan guarantees and undertaking debt related transactions and documented policies; operational procedures and guidelines for approval, management, monitoring and reporting of these transactions and annual borrowing provisions.	<ul><li>MoF</li><li>Debt management office</li><li>Debt management entities</li><li>Central bank.</li></ul>
	Documented procedures for undertaking debt management transactions.	
	<ul> <li>Evidence of approval by government or the legislature for annual borrowing plans.</li> </ul>	
13.3 Debt management strategy	<ul> <li>The most recent Debt Management Strategy (DMS); the most recent report on DMS implementation.</li> <li>Information on the process of DMS formulation and approval.</li> </ul>	<ul><li>MoF</li><li>Treasury</li><li>Debt management office</li><li>Debt management entities</li></ul>
	<ul> <li>Legal requirements for publication of the annual report on debt management.</li> </ul>	Central bank

	PEFA Assessment: Data requi	red and sources	
PEFA 2016 Performance Indicator	Data required	Data sources	Data Provided (Y/N)
Pillar IV: Policy-ba	sed fiscal strategy and budgeting		
PI-14 Macroecono	mic and fiscal forecasting		
14.1 Macroeconomic forecasts	<ul> <li>Forecasts of key macroeconomic indicators to include at least GDP growth, inflation, interest rates, and the exchange rate</li> <li>Clear explanation of assumptions used to prepare forecasts</li> <li>Evidence that the forecasts cover the budget year and the two following fiscal years, and are updated at least annually</li> <li>Evidence of review of forecasts and assumptions by an entity other than preparing entity</li> </ul>	<ul> <li>Annual budget documents</li> <li>Annual budget circular</li> <li>Policy and analytical advice to government</li> <li>MoF working papers</li> <li>The reviewing entity</li> <li>The unit preparing the initial forecasts</li> </ul>	
	<ul> <li>Information about the authority of the reviewing entity, for example, legal, regulatory or procedural documents</li> </ul>		
14.2 Fiscal forecasts	<ul> <li>Medium term fiscal forecasts</li> <li>Underlying assumptions and basis of calculation of fiscal forecasts</li> <li>Evidence that the information is provided as part of budget documentation submitted to the legislature</li> </ul>	<ul><li>Annual budget documents</li><li>MoF</li><li>Records of legislative proceedings</li></ul>	
14.3 Macrofiscal sensitivity analysis	Evidence of alternative fiscal scenarios in the same format as the medium-term fiscal forecasts	• MoF	
PI-15 Fiscal strate	gy		
15.1 Fiscal impact of policy proposals	<ul> <li>Policy proposals submitted by ministries during annual budget process;</li> <li>Policy proposals submitted by ministries outside the budget process;</li> <li>Evidence that policy proposals are fully</li> </ul>	• MoF	
	costed and include the recurrent costs of capital investment projects for the budget year and the following two fiscal years		
15.2 Fiscal strategy adoption	<ul> <li>Evidence of a fiscal strategy, either in a stand-alone document, statement of fiscal rules, or specified targets within the annual budget documentation</li> </ul>	<ul><li>MoF</li><li>Office of the Prime Minister/ President</li></ul>	

PEFA 2016 Performance Indicator	Data required	Data sources	Data Provided (Y/N)
15.3 Reporting on fiscal outcomes	A report of progress against the fiscal strategy, rules or targets sets out in the annual budget document.	• MoF	
PI-16 Medium tern	n perspective in expenditure budgeting		
16.1 Medium- term expenditure estimates	Medium-term budget estimates for the budget year and the two following fiscal years disaggregated by administrative, economic, and program or functional classification	Annual budget estimates	
16.2 Medium- term expenditure ceilings	<ul><li>Date of approved budget ceilings</li><li>Details of the coverage and timeframe for budget ceilings</li></ul>	<ul><li>Formal directions or instructions on ceilings to ministries</li><li>Budget circular</li></ul>	
	• Date of issuing the first budget circular to ministries, departments and agencies.		
16.3 Alignment of strategic plans and medium-term budgets	<ul><li>Strategic plans or sector strategies</li><li>Budget proposals</li></ul>	<ul><li>Ministry of finance/ planning (or equivalent entity)</li><li>Large sector ministries</li></ul>	
16.4 Consistency of budgets with previous year's estimates	<ul> <li>Budget proposals</li> <li>Explanation of variations between the last medium-term budget and the current medium-term budget</li> </ul>	<ul><li> MoF</li><li> Annual budget documents</li><li> Large sector ministries</li></ul>	
PI-17 Budget prep	aration process		
17.1 Budget calendar	<ul> <li>Budget calendar</li> <li>Number of weeks budgetary units are allotted to complete their detailed estimates</li> <li>Actual dates (timing) of the stages (actions) in the budget preparation process, compared to the original dates in the budget calendar</li> <li>Content of the circulars relating to the preparation of detailed estimates</li> </ul>	MoF (budget department), corroborated by finance officers of large spending budgetary units	

	PEFA Assessment: Data requi	red and sources	
PEFA 2016 Performance Indicator	Data required	Data sources	Data Provided (Y/N)
17.2 Guidance on budget preparation	<ul> <li>Budget circular</li> <li>Date of cabinet approval of budget circular compared to the date the MoF issues the budget circular to budgetary units</li> <li>Date of cabinet approval of ceilings when they are not approved with the budget circular</li> <li>Date of MoF transmission of ceilings to budgetary units when they are not approved</li> </ul>	MoF (budget department), corroborated by the cabinet (e.g., memoranda) and large spending budgetary units	
17.3 Budget submission to the legislature	<ul> <li>with the budget circular</li> <li>Specific dates of submission to the legislature of the annual budget proposals for the last three fiscal years.</li> </ul>	MoF (budget department), corroborated by the legislatur (budget/finance commission)	
PI-18 Legislative s	crutiny of budgets		
18.1 Scope of budget scrutiny	<ul> <li>Budget documents reviewed by legislature</li> <li>Details of matters covered by the legislature's review, such as records of meetings, findings and committee reports</li> </ul>	Budget director, secretary or chair of budget committee(s) of legislature, corroborated by advocacy, civil society organizations/representatives, and interest groups	
18.2 Legislative procedures for budget scrutiny	<ul> <li>Records of legislative sessions and decisions</li> <li>Content of legislative procedures for reviewing budget proposals</li> <li>How and when the procedures were approved/issued</li> <li>Confirmation that procedures were adhered</li> </ul>	Legislature committees, corroborated by advocacy, civil society organizations/ representatives, and interest groups	
18.3 Timing of budget approval	to, or information on non-adherence  • Date of budget approval by the legislature in each of the last three fiscal years	MoF (budget department), corroborated by the legislature (budget/finance commissions)	
18.4 Rules for budget adjustment	<ul> <li>Procedures and rules for in-year budget amendments by the executive</li> <li>Confirmation that procedures were adhered to, or information on non-adherence</li> </ul>	<ul> <li>Legislature committees, corroborated by advocacy, civil society organizations/ representatives, and interest groups</li> <li>Internal and/or external audit reports</li> </ul>	

### **PEFA 2016 Performance Indicator**

### **PEFA Assessment: Data required and sources Data required**

**Data sources** 

Data **Provided** (Y/N)

Pillar V: Predictability and control in budget execution

#### PI-19 Revenue administration

- 19.1 Rights and obligations for revenue measures
- Information provided to payers on most revenue obligation areas, and rights, including at a minimum redress processes and procedures
- · Notes on whether the information provided to payers is comprehensive, up to date, and easy to access
- The means by which information is provided.
- · Tax code and other revenue legislation. In resource-rich countries, additional legislation may include relevant information as part of natural resource management arrangements
- · Revenue agency websites and publications with information on key obligations and rights
- Customized information products tailored to the needs of key payer segments
- · Documented procedures (of the entities collecting most or majority of the central government revenue)
- The best information sources are the revenue authorities, and investment and promotion agencies. Information should also be triangulated with taxpayer and business associations, chamber/s of commerce, etc.
- Some countries have one-stop shops, government service centers, or e-government portals that perform some or all of the client service involved in revenue administration.)

PEFA 2016 Performance Indicator	PEFA Assessment: Data requir  Data required	Data sources	Data Provided (Y/N)
19.2 Revenue risk management	Information on the procedures and approach used by entities collecting central government revenues to assess and prioritize compliance risks; and whether it covers (i) all categories of revenue; (ii) key payer segments (at a minimum, medium and large revenue payers); and (iii) payers' four main obligations	<ul> <li>Documented risk management approach used by revenue authorities to assess and prioritize compliance risks</li> <li>A register of identified compliance risks for each payer segment (and for large- and medium-sized payers at a minimum)</li> <li>(The best information sources are the entities collecting most or the majority of central government revenue.)</li> </ul>	
19.3 Revenue audit and investigation	<ul> <li>The existence of a compliance improvement plan for each revenue-collecting authority or major revenue measure</li> <li>Data on the extent to which audit and fraud investigations are managed and reported on according to a documented compliance improvement plan</li> <li>The completion rate of audit and fraud investigations (i.e., a comparison of those planned and those conducted)</li> </ul>	<ul> <li>Documented compliance improvement plan</li> <li>Status reports on progress in the implementation of planned risk-mitigation activities and audit and fraud investigations</li> <li>(The best information sources are the entities collecting most or the majority of central government revenue.)</li> </ul>	
19.4. Revenue arrears monitoring	<ul> <li>The stock of revenue arrears at the end of the last completed fiscal year.</li> <li>The total revenue collection for the same year.</li> <li>The revenue arrears older than 12 months at the end of the last completed fiscal year.</li> </ul>	Revenue collection authority records such as a documented report on (i) the stock of revenue arrears; and (ii) revenue arrears older than 12 months	
PI-20 Accounting for 20.1 Information on revenue collections	<ul> <li>Evidence that information is received on all revenue by a central agency, through systems or separate reports</li> <li>Reports on revenue are organized by the central agency that receives information from collecting entities</li> </ul>	<ul> <li>Entities/revenue authorities collecting CG revenue</li> <li>Treasury or other designated revenue recipients</li> <li>Central bank</li> </ul>	

PEFA 2016 Performance Indicator	Data required	Data sources	Data Provided (Y/N)
20.2 Transfer of revenue collections	Information on the approach(es) to transferring revenue collections to the Treasury and other designated agencies	Entities/revenue authorities collecting CG revenue, the Treasury or other designated revenue recipients, and the central bank	
	• The promptness of transfers to the Treasury or other designated agencies		
20.3 Revenue accounts reconciliation	Comprehensiveness, frequency, and timeliness of reconciliation undertaken by each major revenue-collection entity. It relates to aggregate amounts of assessments/charges, collections, arrears, and transfers to (and receipts by) the Treasury or other designated agencies	• Entities/revenue authorities collecting CG revenue	
		• Treasury or other designated revenue recipients	
		Central bank	
PI-21 Predictability	y of in-year resource allocation		
21.1 Consolidation of cash balances	Number of bank accounts managed by the Treasury and other budgetary units and their balance.	Treasury     Budgetary units	
	Number of accounts included in the TSA for which balances are calculated and consolidated by the Treasury	Central bank	
	Frequency of the consolidation of bank account balances		
21.2 Cash	Evidence of the preparation of cash flow	MoF and/or Treasury	
forecasting and monitoring	forecasts by a central entity and frequency of updates	Budgetary units	
21.3 Information on commitment ceilings	<ul> <li>Evidence of the existence, and frequency of issue, of commitment ceilings for budgetary units</li> </ul>	<ul> <li>Treasury</li> </ul>	
		Budgetary units	
21.4 Significance of in- year budget adjustments	• Requests and approvals of significant budget adjustments (e.g. supplementary estimates and virements between budget entities)	<ul><li>MoF</li><li>Budgetary units</li></ul>	
	• Timing and communication on adjustments from central units to other budgetary units		
	Fiscal impact of budget adjustments		

PEFA 2016 Performance Indicator	PEFA Assessment: Data required	Data sources	Data Provided (Y/N)
22.1 Stock of expenditure arrears	<ul> <li>Level of expenditure arrears (at end of each fiscal year)</li> <li>Total BCG expenditures (for each fiscal year)</li> </ul>	<ul> <li>Treasury</li> <li>Budget directorate</li> <li>Government accounting office</li> <li>Budgetary units</li> <li>Debt management office</li> <li>Chamber of commerce/Industry and other private sector representatives for triangulation</li> </ul>	
22.2 Expenditure arrears monitoring	<ul> <li>Information on how expenditure arrears are defined and through what means (legislation, tender documents, contracts, court decisions)</li> <li>Recent data report(s) on expenditure arrears that indicate stock, composition and age profiles</li> <li>Frequency and delay of generating such reports during the past twelve months</li> </ul>	<ul><li>Treasury</li><li>Budget directorate</li><li>Budgetary units</li><li>Government accounting office</li><li>Debt management office</li></ul>	
PI-23 Payroll control 23.1 Integration of payroll and personnel records	<ul> <li>Documentation of payroll changes and corresponding personnel records</li> <li>Documentation of the procedures applied and demonstration of the process for dealing with changes to personnel records and reconciliation of payroll and personnel records</li> </ul>	<ul> <li>Public service commission</li> <li>Personnel management directorate or department.</li> <li>Accountant general</li> <li>Finance officers of budgetary units and agencies</li> <li>Supreme audit institution to</li> </ul>	
23.2 Management of payroll changes	<ul> <li>Information on the timing of reconciliations</li> <li>Frequency and timing of updating of personnel records and payroll data</li> <li>Information on the number and size of retroactive adjustments</li> <li>Delay in the number of days from change in personnel status to personnel records and payroll data are updated</li> </ul>	<ul> <li>Public service commission</li> <li>Personnel management directorate or department</li> <li>Accountant general</li> <li>Finance officers of budgetary units and agencies</li> <li>Supreme audit institution to triangulate information</li> <li>Staff union to triangulate</li> </ul>	

PEFA Assessment: Data required and sources			
PEFA 2016 Performance Indicator	Data required	Data sources	Data Provided (Y/N)
23.3 Internal control of payroll	<ul> <li>Procedures establishing roles and responsibilities</li> <li>Evidence that procedures are applied HRMS log queries</li> </ul>	<ul> <li>Public service commission</li> <li>Personnel management directorate or department.</li> <li>Accountant general</li> <li>Finance officers of budgetary units and agencies</li> <li>Supreme audit institution to triangulate information</li> <li>Audit units to triangulate</li> </ul>	
23.4 Payroll audit	<ul> <li>Dates of payroll audit events during the last three fiscal years</li> <li>Coverage, scope and auditors of each event</li> <li>Action taken on audit findings</li> </ul>	<ul> <li>information</li> <li>Public service commission</li> <li>Personnel management directorate or department</li> <li>Accountant general.</li> <li>Finance officers of budgetary units and agencies.</li> <li>Supreme audit institution to triangulate information.</li> <li>Audit units to triangulate information</li> </ul>	
PI-24 Procuremen	t management		
24.1 Procurement monitoring	<ul> <li>Data bases with information on what has been procured, the value of procurement, and who has been awarded the contracts</li> <li>Information on the accuracy and completeness of data</li> </ul>	MoF or entities where procurement monitoring has been centralized. In decentralized systems, see the five CG units with the highest value of procurement	
24.2 Procurement methods	Data bases with information on contracts awarded through competitive and non- competitive methods and value.	MoF or entities where the procurement monitoring has been centralized. In decentralized systems, see the five CG units with the highest value of procurement	

PEFA Assessment: Data required and sources			
PEFA 2016 Performance Indicator	Data required	Data sources	Data Provided (Y/N)
24.3 Public access to procurement information	<ul> <li>Legal and regulatory framework for procurement</li> <li>Information on government procurement plans, bidding opportunities, contract awards, resolution of procurement complaints, and annual procurement</li> </ul>	<ul> <li>As in dimension 24.1, plus procurement data publicly available in official websites</li> <li>Corroborations from civil society organizations/representatives or business associations (e.g.,</li> </ul>	
24.4 Procurement complaints management	<ul> <li>Legal and regulatory framework of the complaint body addressing the requirements per the dimension 24.4</li> <li>Data with number of complaints received and resolved (settled in favor of complainants and procuring entities respectively)</li> </ul>	chambers of commerce)  • Procurement complaints body, supreme audit institution, civil society organizations/ representatives or business associations (e.g., chamber of commerce)	
	Fees charged, if any (refer criterion 2)	<ul> <li>Internal and external audit reports</li> <li>Meetings with civil society organizations/representatives and private sector</li> </ul>	
PI-25 Internal cont	trols on non-salary expenditure	and private doctor	
25.1 Segregation of duties	<ul> <li>Prescribed rules, regulations or procedures establishing segregation of duties</li> <li>Evidence that rules are complied with</li> </ul>	<ul><li>Budget directorate</li><li>Accounting directorate</li><li>Treasury</li></ul>	
		Supreme audit institution	
		<ul> <li>Internal audit</li> <li>Regulations and guidance on accounting and payment processing</li> </ul>	
25.2 Effectiveness of expenditure commitment controls	<ul> <li>Information on commitment controls and associated compliance and assurance arrangements.</li> <li>Error rates or rejection rates in routine financial transactions as reported by government financial controllers and /or internal or external audit bodies.</li> </ul>	<ul> <li>MoF (internal audit)</li> <li>Treasury</li> <li>Accountant general</li> <li>Heads and finance officers of major budgetary units</li> <li>Supreme audit institution</li> </ul>	

PEFA 2016 Performance Indicator	Data required	Data sources	Data Provided (Y/N)
25.3 Compliance with payment rules and procedures	<ul> <li>Prescribed procedures, regulations or rules establishing the segregation of duties and payment procedures</li> <li>Evidence that procedures are complied with</li> </ul>	<ul> <li>Budget directorate</li> <li>Accounting directorate</li> <li>Treasury</li> <li>Supreme audit institution</li> <li>Internal audit.</li> <li>Regulations and guidance on accounting and payment processing</li> <li>Information system</li> </ul>	
Pillar VI: Accountir	ng and reporting	Information System	
PI-26 Internal aud			
26.1 Coverage of internal audit	Regulations, laws and procedures relating to internal audit Internal audit reports of budgetary and extrabudgetary units	<ul> <li>MoF (internal audit)</li> <li>Accountant general</li> <li>Heads and finance officers of major budgetary units</li> <li>Supreme audit institution for triangulation of information</li> </ul>	
26.2 Nature of audits and standards applied	<ul> <li>Documented rules regulations and procedures on internal audit</li> <li>Evidence of internal audits focused on the evaluation of adequacy and effectiveness</li> <li>Evidence of internal audit standards being applied</li> <li>Quality assurance procedures for internal audit</li> <li>Comparison of actual audit functions and activities with professional standards</li> </ul>	<ul> <li>MoF iInternal audit)</li> <li>Accountant general</li> <li>Heads and finance officers of major budgetary units</li> <li>Supreme audit institution for triangulation of information</li> </ul>	
26.3 Implementation of internal audits and reporting	activities with professional standards     Documentary evidence of an annual internal audit program (e.g. plan) and completed internal audits	<ul> <li>MoF (internal audit)</li> <li>Accountant general</li> <li>Heads and finance officers of major budgetary units</li> <li>Supreme audit institution for triangulation of information</li> </ul>	

PEFA 2016 Performance Indicator	Data required	Data sources	Data Provided (Y/N)
26.4 Response to internal audits  PI-27 Financial date	<ul> <li>Documentary evidence of management response to internal audit recommendations and information on timing of the response</li> <li>ta integrity</li> <li>Frequency of reconciliation of Treasury managed bank accounts</li> <li>Number of days from end of reconciled period to date reconciliation is completed for Treasury managed bank accounts</li> <li>Frequency of reconciliation of government bank accounts not managed by Treasury</li> <li>Number of days from end of reconciled period to date reconciliation is completed for</li> </ul>	<ul> <li>MoF (internal audit)</li> <li>Accountant general</li> <li>Heads and finance officers of major budgetary units</li> <li>Supreme audit institution for triangulation of information</li> <li>Treasury</li> <li>Accountant general</li> <li>Supreme audit institution</li> <li>Central bank</li> </ul>	(1/N)
27.2 Suspense accounts	<ul> <li>government bank accounts not managed by the Treasury</li> <li>Frequency of reconciliation of suspense accounts</li> <li>Number of days from end of reconciled period to date reconciliation is completed for suspense accounts</li> </ul>	<ul><li>Treasury</li><li>Accountant general</li><li>Supreme audit institution</li><li>Central bank</li></ul>	
27.3 Advance accounts	<ul> <li>Nature of advance accounts</li> <li>Frequency and timeliness of reconciliation clearance of advance accounts</li> <li>Timeliness of clearance of advances</li> </ul>	<ul> <li>Central bank</li> <li>Treasury</li> <li>Accountant general</li> <li>Supreme audit institution</li> <li>Central bank</li> </ul>	
27.4 Financial data integrity processes	<ul> <li>Documentary evidence of rules, regulations or procedures access to and recording of changes to records</li> <li>Evidence of the existence of a unit in charge of verifying financial data integrity</li> </ul>	<ul> <li>Budget directorate</li> <li>Accounting directorate</li> <li>Treasury</li> <li>Supreme audit institution</li> <li>Internal audit</li> </ul>	
PI-28 In-year budg	get reports		
28.1 Coverage and comparability of reports	Budget execution reports compared with authorized budgets, including transfers and activities of deconcentrated units	<ul> <li>Accountant general corroborated by Supreme audit institution or internal audit</li> <li>Treasury or MoF</li> </ul>	

	PEFA Assessment: Data requi		
PEFA 2016 Performance Indicator	Data required	Data sources	Data Provided (Y/N)
28.2 Timing of in-year budget reports	<ul> <li>Frequency of in-year budget execution reports</li> <li>Number of days following end of period that budget report is disseminated within the government</li> <li>Availability of reports or ability to generate reports</li> </ul>	<ul> <li>Accountant general corroborated by Supreme audit institution or internal audit</li> <li>Treasury or MoF</li> </ul>	
28.3 Accuracy of in- year budget reports	<ul> <li>Budget execution reports including details of how reports are compiled</li> <li>Identification of information on payments and commitments in reports</li> <li>Information on revisions and adjustments made after reports have been finalized</li> </ul>	Accountant general corroborated by Supreme audit institution or internal audit	
PI-29 Annual fina	ncial reports		
29.1 Completeness of annual financial reports	Annual financial reports compared with the approved budget	Accountant general corroborated by Supreme audit institution	
29.2 Submission of reports for external audit	Number of days following the end of the fiscal year that the financial report was submitted for external audit during the last year	Accountant general corroborated by Supreme audit institution	
29.3 Accounting standards	<ul> <li>Evidence of accounting standards being used and applied; any gaps between the standards and international accounting standards are explained</li> <li>Notes on the financial reports relating to the standards applied</li> </ul>	Accountant general corroborated by Supreme audit institution.	
Pillar VII: Externa	ll scrutiny and audit		
PI-30 External au	<u> </u>		
30.1 Audit coverage and standards	<ul> <li>Percentage of all central government entities, including extrabudgetary units and social security funds (by value of expenditure), that were audited during the period</li> </ul>	Supreme audit institution, corroborated by the parliamentary public accounts committee and civic interest groups	

PEFA 2016 Performance Indicator	PEFA Assessment: Data requir  Data required	ed and sources  Data sources	Data Provided (Y/N)
30.2 Submission of audit reports to the legislature	<ul> <li>Date(s) of receipt of financial report(s) by the external auditor.</li> <li>Date(s) of submitting the audit reports to the legislature</li> <li>Calculation of the period between receipt by the auditor and submission to the legislature</li> <li>Information on the causes for any delays in submitting the audited financial report to the legislature</li> </ul>	<ul> <li>Supreme audit institution corroborated by the parliamentary public accounts committee and civic interest groups.</li> <li>Information on submission of reports for audit can also be corroborated with the MoF or the Treasury ministries.</li> </ul>	
30.3 External audit follow-up	Information on recommendations made by the auditor and responses from the executive or audited entity during the period	Supreme audit institution and internal auditors of major budgetary units, corroborated by parliamentary public accounts committee, government ministers, the MoF, audited entities and civic interest groups	
30.4 Supreme Audit Institution independence	Constitution and/or law governing operation of SAIs	<ul> <li>Supreme audit institution</li> <li>Legislation</li> <li>External reports on Supreme audit institution independence and financial governance</li> </ul>	
PI-31 Legislative s	crutiny of audit reports		
31.1 Timing of audit report scrutiny	Number of months taken for complete scrutiny of the external audit report by the legislature after receipt of the report	Supreme audit institution,     MoF, legislature, and Budget     Committee of the parliament,     corroborated by civic interest     groups	
31.2 Hearings on audit findings	<ul> <li>Records of hearings and audit reports for the last three completed fiscal years</li> <li>Records of attendance at hearings, particularly concerning the audited entities and Supreme audit institution</li> </ul>	Respective legislative     committees, the Budget     Committee of the parliament,     Supreme audit institution, and     the MoF, corroborated by civic     interest groups	
31.3 Recommendations on audit by the legislature	<ul> <li>Records of recommendations by the legislature for actions to be taken by the executive</li> <li>Records of procedures for following up on recommendations</li> <li>Information on whether the procedures are followed.</li> </ul>	Supreme audit institution     Legislature	

PEFA Assessment: Data required and sources			
PEFA 2016 Performance Indicator	Data required	Data sources	Data Provided (Y/N)
31.4 Transparency of legislative scrutiny of audit reports	<ul> <li>Number of hearings on audit reports</li> <li>Number of hearings conducted in public</li> <li>Evidence that legislative committee reports on audits are debated in the full chamber of the legislature and published in a publicly accessible form</li> </ul>	Legislature corroborated by Supreme audit institution and civic interest groups.	

## **Attachment 1**

**Data requirements by entity/dimension** - the table below is not intended to be prescriptive as administrative arrangements vary from country to country. It is recommended to use it along with the table of data required and source by indicator.

PEFA Assessment: data required by entity and indicator/dimensions		
Entity	Indicators/dimensions	
Ministry of Finance (MOF) or	PI-1 - Aggregate expenditure out-turn	
similar entity and its departments of:  • Budget Tax Customs Treasury	PI-2 - Expenditure composition outturn by function, Expenditure composition outturn by economic type, Expenditure from contingency reserves	
<ul> <li>Accounting and reporting</li> </ul>	PI-3 - Aggregate revenue outturn	
Public Corporations	PI-4 - Budget classification	
Monitoring Local Governments	PI-5 – Budget documentation	
<ul><li>monitoring Internal audit</li><li>State patrimony Procurement</li></ul>	PI-6 - Expenditure outside financial reports, Revenue outside financial reports, Financial reports of extrabudgetary units	
<ul><li>Debt management IFMIS</li><li>etc.</li></ul>	PI-7 - System for allocating transfers, Timeliness of information on transfers	
In some countries, some of these departments may be a separated agency from the MOF e.g.	PI-8 - Performance plans for service delivery, Performance achieved for service delivery, Resources received by service delivery units, Performance evaluation for service delivery	
procurement, etc.	PI-9 - Public access to fiscal information	
	PI-10 - Monitoring of public corporations, Monitoring of subnational governments, Contingent liabilities and other fiscal risks	
	PI-11 - Economic analysis of investment proposals, Investment project selection, Investment project costing, Investment project monitoring	
	PI-12 - Financial asset monitoring, Nonfinancial asset monitoring, Transparency of asset disposal	
	PI-13 - Recording and reporting of debt and guarantees, Approval of debt and guarantees, Debt management strategy	
	PI-14 - Macroeconomic forecasts, Fiscal forecasts, Macro-fiscal sensitivity analysis	
	PI-15 – Fiscal impact of policy proposals, Fiscal strategy adoption, Reporting on fiscal outcomes	
	PI-16 - Medium-term expenditure estimates, Medium-term expenditure ceilings, Alignment of strategic plans and medium-term budgets, Consistency of budgets with previous year's estimates	
	PI-17 - Budget calendar, Guidance on budget preparation, Budget submission to the legislature	
	PI-18 - Scope of budget scrutiny, Timing of budget approval, Rules for budget adjustment by the executive	
	PI-19 – see Revenues authorities	

	PI-20 - Information on revenue collections, Transfer of revenue collections, Revenue account reconciliation
	PI-21 - Consolidation of cash balances, Cash forecasting and monitoring, Information on commitment ceilings, Significance of in-year budget adjustments
	PI-22 - Stock of expenditure arrears, Expenditure arrears monitoring
	PI-23 - Integration of payroll and personnel records, Management of payroll changes, Internal control of payroll, Payroll audit
	PI-24 - Procurement monitoring, Procurement methods, Public access to procurement information, Procurement complaints management
	PI-25 - Segregation of duties, Effectiveness of expenditure commitment controls, Compliance with payment rules and procedures
	PI-26 - Coverage of internal audit, Nature of audits and standards applied, Implementation of internal audits and reporting, Response to internal audits
	PI-27 Bank account reconciliation, Suspense accounts, Advance accounts, Financial data integrity processes
	PI-28 - Coverage and comparability of reports, Timing of in-year budget reports, Accuracy of in-year budget reports
	PI-29 - Completeness of annual financial reports, Submission of reports for external audit, Accounting standards
	PI-30 - Submission of audit reports to the legislature, External audit follow-up
	PI-31 - Timing of audit report scrutiny, Hearings on audit findings
Revenue authorities (taxes,	PI-3 - aggregate revenue outturn, revenue composition outturn
customs, etc.); sometimes	PI-4 - budget classification
they are a department of MOF, sometimes outside MOF	PI-19 - Rights and obligations for revenue measures, Revenue risk management, Revenue audit and investigation, Revenue arrears monitoring
	PI-20 - Information on revenue collections, Transfer of revenue collections, Revenue accounts reconciliation
Central Bank	PI-6 - Expenditure outside financial reports, Revenue outside financial reports, Financial reports of extrabudgetary units
	PI-13 - Recording and reporting of debt and guarantees, Approval of debt and guarantees, Debt management strategy
	PI-14 - Macroeconomic forecasts
	PI-20 - Information on revenue collections, Transfer of revenue collections, Revenue accounts reconciliation
	PI-21.1 - Consolidation of cash balances
	PI-27 - Bank account reconciliation, Suspense accounts, Advance accounts, Financial data integrity processes
Prime Minister Office	PI-15.2 – Fiscal strategy adoption

## **Supreme Audit Institution** PI-1 - Aggregate expenditure out-turn PI-2 - Expenditure composition outturn by function, Expenditure composition outturn by economic type, Expenditure from contingency reserves PI-6 - Expenditure outside financial reports, Revenue outside financial reports, Financial reports of extrabudgetary units PI-8 Performance plans for service delivery, Performance achieved for service delivery, Resources received by service delivery units, Performance evaluation for service delivery PI-9 - Public access to fiscal information PI-10 - Monitoring of public corporations, Monitoring of subnational governments, Contingent liabilities and other fiscal risks PI-11 - Economic analysis of investment proposals, Investment project selection, Investment project costing, Investment project monitoring PI-12 - Financial asset monitoring, Nonfinancial asset monitoring, Transparency of asset disposal PI-18.4 - Rules for budget adjustment by the executive PI-23 - Integration of payroll and personnel records, Management of payroll changes, Internal control of payroll, Payroll audit PI-24 - Procurement complaints management PI-25 - Segregation of duties, Effectiveness of expenditure commitment controls, Compliance with payment rules and procedures PI-26 - Coverage of internal audit, Nature of audits and standards applied, Implementation of internal audits and reporting, Response to internal audits PI-27 Bank account reconciliation, Suspense accounts, Advance accounts, Financial data integrity processes PI-28 - Coverage and comparability of reports, Timing of in-year budget reports, Accuracy of in-year budget reports PI-29 - Completeness of annual financial reports, Submission of reports for external audit, Accounting standards

Cabinet/Council of Ministers office

PI-17.2 - Guidance on budget preparation

independence

scrutiny of audit reports

PI-30 - Audit coverage and standards, Submission of audit reports to the legislature, External audit follow-up, Supreme Audit Institution

PI-31 - Timing of audit report scrutiny, Hearings on audit findings,

Recommendations on audit by the legislature, Transparency of legislative

<b>Line ministries</b> and agencies (e.g. Education, Health, Transport, etc.)	PI-6 - Expenditure outside financial reports, Revenue outside financial reports, Financial reports of extrabudgetary units
that provide services to the public  – budget, finance, internal audit, patrimony, etc.	PI-8 Performance plans for service delivery, Performance achieved for service delivery, Resources received by service delivery units, Performance evaluation for service delivery
	PI-16 - Alignment of strategic plans and medium-term budgets
	PI-17 - Budget calendar, Guidance on budget preparation
	PI-21 - Consolidation of cash balances, Cash forecasting and monitoring, Information on commitment ceilings, Significance of in-year budget adjustments
	PI-22 - Stock of expenditure arrears, Expenditure arrears monitoring
	PI-23 - Integration of payroll and personnel records, Management of payroll changes, Internal control of payroll, Payroll audit
	PI-25.2 - Effectiveness of expenditure commitment controls
	PI-26 - Coverage of internal audit, Nature of audits and standards applied, Implementation of internal audits and reporting, Response to internal audits
	PI-30 - External audit follow-up
<b>Line ministries</b> and agencies implementing the <b>largest</b>	PI-11 - Economic analysis of investment proposals, Investment project selection, Investment project costing, Investment project monitoring
investments or recording debt or	PI-13.1 - Recording and reporting of debt and guarantees
with high values of <b>procurement</b> – in <b>decentralized system</b>	PI-17 - Budget calendar, Guidance on budget preparation
,	PI-21 - Consolidation of cash balances, Cash forecasting and monitoring, Information on commitment ceilings, Significance of in-year budget adjustments
	PI-23 - Integration of payroll and personnel records, Management of payroll changes, Internal control of payroll, Payroll audit
	PI-24 - Procurement monitoring, Procurement methods, Public access to procurement information, Procurement complaints management
	PI-25 - Effectiveness of expenditure commitment controls
	PI-26 - Coverage of internal audit, Nature of audits and standards applied, Implementation of internal audits and reporting, Response to internal audits
Ministry of Economy and Planning (or an Investment and	PI-11 - Economic analysis of investment proposals, Investment project selection, Investment project costing, Investment project monitoring
promotion agency or a central body responsible for oversight of public <b>investment</b> ) – in <b>centralized system</b>	PI-16 Alignment of strategic plans and medium-term budgets
Investment and promotion agencies	PI-11 - Economic analysis of investment proposals, Investment project selection, Investment project costing, Investment project monitoring
	PI-19 - Rights and obligations for revenue measures

<b>Extra Budgetary Units</b> (e.g. health authority, universities, oil	PI-6 - Expenditure outside financial reports, Revenue outside financial reports, Financial reports of extrabudgetary units
fund, road fund, social fund, etc.)	PI-12 - Financial asset monitoring, Nonfinancial asset monitoring, Transparency of asset disposal
Specific <b>entity in charge of subnational matters</b> (e.g. Min Local Government, Min of Decentralization, etc.)	PI-7 - System for allocating transfers, Timeliness of information on transfers PI-10.2 - Monitoring of subnational governments
SNG representatives (e.g. SNG association, selected SNG) to corroborate information	PI-7 - System for allocating transfers, Timeliness of information on transfers PI-10.2 - Monitoring of subnational governments
Asset management agency (if any)	PI-12 - Financial asset monitoring, Nonfinancial asset monitoring, Transparency of asset disposal
Debt Management office	PI-13 - Recording and reporting of debt and guarantees, Approval of debt and guarantees, Debt management strategy
	PI-22 - Stock of expenditure arrears, Expenditure arrears monitoring
Debt Management entities	PI-13 - Recording and reporting of debt and guarantees, Approval of debt and guarantees, Debt management strategy
<b>Public service entity</b> (e.g. public service commission, personnel management either at MOF or another entity)	PI-23 - Integration of payroll and personnel records, Management of payroll changes, Internal control of payroll, Payroll audit
Staff union	PI-23 - Integration of payroll and personnel records, Management of payroll changes, Internal control of payroll, Payroll audit
Procurement authority (MOF	PI-9 - Public access to fiscal information
or entities where monitoring procurement has been centralized)	PI-24 - Procurement monitoring, Procurement methods, Public access to procurement information, Procurement complaints management
Entities in charge of <b>procurement</b> (five units with highest value of procurement) – <b>in decentralized system</b>	PI-24 - Procurement monitoring, Procurement methods, Public access to procurement information, Procurement complaints management
<b>Government bookshops</b> , public library, chamber of commerce, think- thank, donors – to corroborate information	PI-9 - Public access to fiscal information

Civil society/interest group	PI-9 - Public access to fiscal information	
(e.g. Taxpayers and business associations, chamber of	PI-18 - Scope of budget scrutiny, Legislative procedures for budget scrutiny, Rules for budget adjustment by the executive	
commerce and other civil society organizations)	PI-19.1 - Rights and obligations for revenue measures	
,	PI-22 - Stock of expenditure arrears	
	PI-24.3 - Public access to procurement information, Procurement complaints management	
	PI-30 - Audit coverage and standards, Submission of audit reports to the legislature, External audit follow-up	
	PI-31 - Timing of audit report scrutiny, Hearings on audit findings, Transparency of legislative scrutiny of audit reports	
One-stop shop, government services centers, e-government	PI-19 - Rights and obligations for revenue measures	
Procurement complaint entity	PI-24.4 - Procurement complaints management	
Legislature (committee: budget/	PI-4 – Budget documentation	
finance, public accounts)	PI-12 - Transparency of asset disposal	
	PI-14.2 - Fiscal forecasts	
	PI-17.3 - Budget submission to the legislature	
	PI-18 - Scope of budget scrutiny, Legislative procedures for budget scrutiny, Timing of budget approval, Rules for budget adjustment by the executive	
	PI-30 - Audit coverage and standards, Submission of audit reports to the legislature, External audit follow-up	
	PI-31 - Timing of audit report scrutiny, Hearings on audit findings, Recommendations on audit by the legislature, Transparency of legislative scrutiny of audit reports	
Accountant general	PI-23.1 - Integration of payroll and personnel records	
	PI-25 - Segregation of duties, Effectiveness of expenditure commitment controls, Compliance with payment rules and procedures	
	PI-26 - Coverage of internal audit, Nature of audits and standards applied, Implementation of internal audits and reporting, Response to internal audits	
	PI-27 - Bank account reconciliation, Suspense accounts, Advance accounts, Financial data integrity processes	
	PI-28 - Coverage and comparability of reports, Timing of in-year budget reports, Accuracy of in-year budget reports	
	PI-29 - Completeness of annual financial reports, Submission of reports for external audit, Accounting standards	

Development partners offices	PI-8.3 - Resources received by service delivery units PI-9 - Public access to fiscal information
	PI-11 - Economic analysis of investment proposals, Investment project selection, Investment project costing, Investment project monitoring



## **PEFA Handbook**

Volume I: The PEFA Assessment Process – Planning, Managing and Using PEFA

Second edition November 20, 2018 PEFA Secretariat Washington DC, USA